




Table of Contents

Table of contents 2	
Notes	
Stats Dictionary4	
Scorebug5	
Scorebug Stat Sliders6	
Lineups7	
Popups8	
Lowerthids9	
Tombstones10	0
Fullscreen1	1
Scoreboards & Locators14	4
Leftslab1	5








Notes

Use the image in: MAM\NBA\NBAG\ShowInsertGraphics-BottomTicker\Graphics as a sizing reference for your headshots.

Open that headshot first in photoshop then bring in your new headshot to that graphic and resize accordingly. Make sure your new headshot's head lines up with the top of the head of the reference.










Stat Dictionary

Ctat Tag (Ag abour in the stat tab grid)	Ctat Deceription
Stat Tag (As shown in the stat tab grid)	Stat Description
MIN	Minutes in Game
FG	2 Point Field Goals
FGA	2 Point Field Goal Attempts
FGPCT	Percentage of Field Goals Made
FG3	3 Points
FGA3	3 Point Attempts
FG3PCT	Percentage of 3 Points Made
FT	Free Throws
FTA	Free Throws Attempts
FTPCT	Percentage of Free Throws Made
OR	Offensive Rebounds
DR	Defensive Rebounds
RB	Total Rebounds OR+DR
Α	Assists
PF	Personal Fouls
ST	Steals
ТО	Turnovers
BS	Block Shots
DQ	Fouled Out (Disqualified)
PTS	Points
PTSINPT	Percentage of Points in Paint
PTSOFFTO	Offensive Turnovers
CHAN2PTS	After shot hits rim and same team player gains possession of the ball
FBRPTS	Fast Break Point. When a team scores before opponent sets up defense
BNCHPTS	Points scored by a non-starter








Scorebug

Edit Team		×
Name	Sparks	
Short Name	Sparks	
Abbreviation	LAS	
School/City	Los Angeles	
Mascot	Sparky	
Rank		Los_Angeles_Sparks.png
Season W-L Record	12-24	Select logo
Team Colors	Color 1 Color 2 Color 3 FFF542583 #FFFDB927 #FF542583	Color 4 Color 5 Color 4 Color 5 FFFDB927 #FF000000
		Save Cancel
· · /		/I
NVI NEED 15	5 MIN (24 15	55 12:00 SAP
11-34	J 19-6	JJ 1ST :24



Scorebug Notes:

Bring up this panel on the left under settings and team edits. Team colors on the scorebug use Color 3 and Color 4. Team records are on the last field on the left. Make sure your logos aren't _1000.png anymore.

Use Insert Graphic "Overtime_Target" to show target score during overtime







Scorebug Stat Sliders

ť	M. JONES	0 POINTS 0 STEALS	1 0:00 1ST		
R	Player Popup	V H 01- Monique Jones	V Player Popup	V Type Stat Here	:
	TONIGHT				
1	MONIQUE JONES 0 PTS 0 REB	PHX 22-12 3	1 0:00 1ST		
0	Playor Innor		N / Playor Inpor Bug		:

	57	TONIGHT MERCURY TURNOVERS: 12	0:00 1st				
နိုင်ရို Team Inner	Sparks	Mercury	Team Inner Bug	\sim	TURNOVERS: {TO}	TONIGHT	





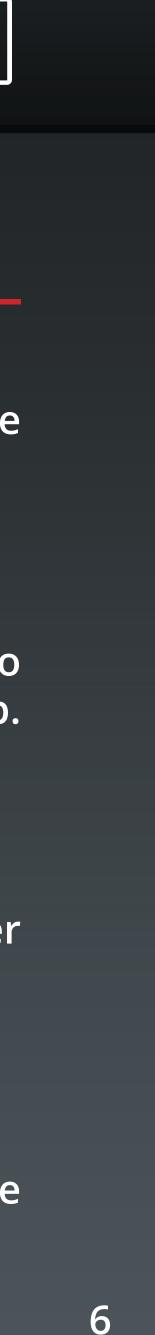
Scorebug Stat Slider Notes:

Player Popup - Pops up over the bug. Use the field entry on the right to type in the stat tags for your stats to display.

Player Inner - This stat covers the bug. Use the first field to enter your stat tags and use the second field for the top popup.

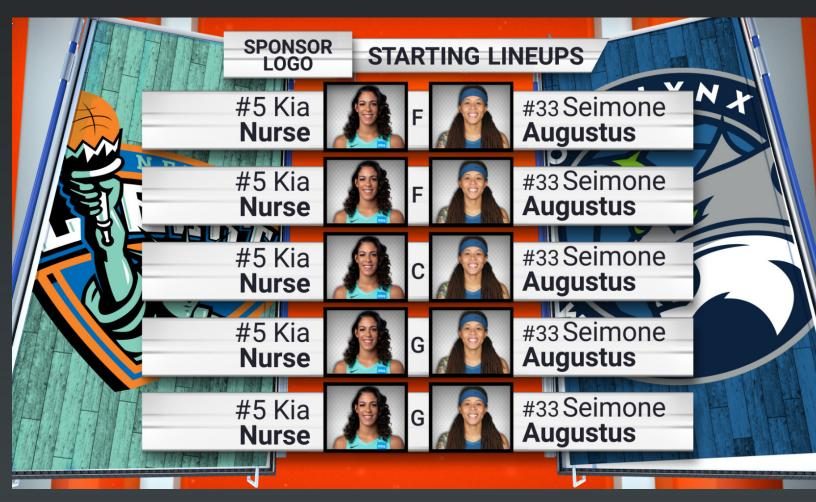
Team Inner - This stat covers the bug. Use the first field to enter your stat tags and use the second field for the top popup.

Team Comparison Stat - This stat pops over the bug. Use the stat dropdown to select the stat to display on the popup.

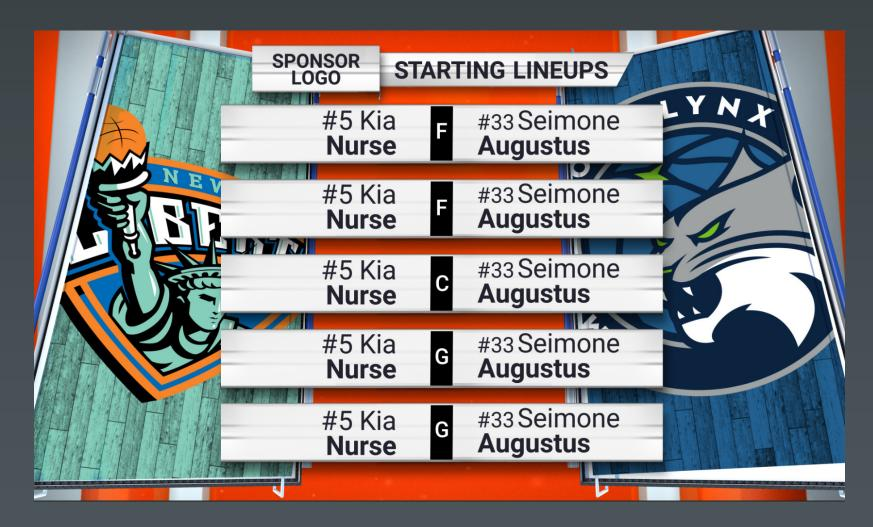




Lineups




Template Name: Starting_Lineup Template Description: Starting Lineup for both teams




Template Name: Starting_Lineup_No_Headshots Template Description: Starting Lineup for both teams No Headshots











Template Name: Generic_TopBar




Template Name: TopBar



Header is the left section and BG color will change the background color of that section. **this will hide any stat you may have on air.

Use logo field to bring in promo image 450x38








Lower Thirds

Single Line L3rd

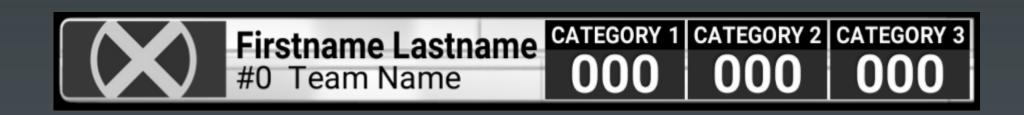




Template Name: Generic L3rd

Firstname LastnameText Line 1#0 Team NameText Line 2

Template Name: Player L3rd 2 Line Team L3rd 2 Line



Template Name: Player L3rd Stats Team L3rd Stats



WNBA Single Line L3rd


Secondary Dropline L3rd for secondary information

Use the player/team selection expander to input stat & stat2 for lines 1 and two.

Page Field Editor		
R Player: 1	H 02-G Chelsea Whitaker	\sim
述 TeamLogo	Los_Angeles_Sparks.ppp	
T FirstName	Chelsea	
I LastName		
T Number		
🖂 Headshot	BOS_Walker Kemba.png	
T Stat	line1	
T Stat2		
T Dropline_1	Dropline text	

Use the player/team selection expander to input stats.

Page Field Editor		Save Cancel
R Player: 1	H 02-G Chelsea Whitaker	\sim
🔀 TeamLogo		
T FirstName	Chelsea	
☐ LastName		
🛯 Number		
🖂 Headshot	BOS_Walker Kemba.png	
☐ Stat	line1	
T Stat2		
T Dropline_1	Dropline text	



9



Tombstone


	Main Head	ler
header 1	header 2	header3
Line 1	Col2 Line 1	Col3 Line 1
Line 2	Col2 Line 2	Col3 Line 2
Line 3	Col2 Line 3	Col3 Line 3
Line 4	Col2 Line 4	Col3 Line 4
Line 5	Col2 Line 5	Col3 Line 5
Line 6	Col2 Line 6	Col3 Line 6
Line 7	Col2 Line 7	Col3 Line 7
Line 8	Col2 Line 8	Col3 Line 8

Template Name: Generic_Tombstone 1-3 columns 2-10 Lines



Template Name: Headshot_Tombstone 1-3 Headshot columns 2-5 Lines








Fullscreens

	SPONSOR LOGO	SEGM	ENT TITI	E	Ten Fulls
	F	POINTS	45		Fulls
		FG%	54 %		
	P/	AINT PTS	12		
	3P	TS MADE	5		2-65
	RE	BOUNDS	12		sele
		SSISTS	20		3010
Kia Nurs #5 New York	e				




Template Name: Fullscreen_Player_Stats Fullscreen_Team_Stats

2-6 Stat lines. Use the Player/Team selection expand icon to add stats

Template Name: Fullscreen_Player_vs_Player Fullscreen_Team_vs_Team

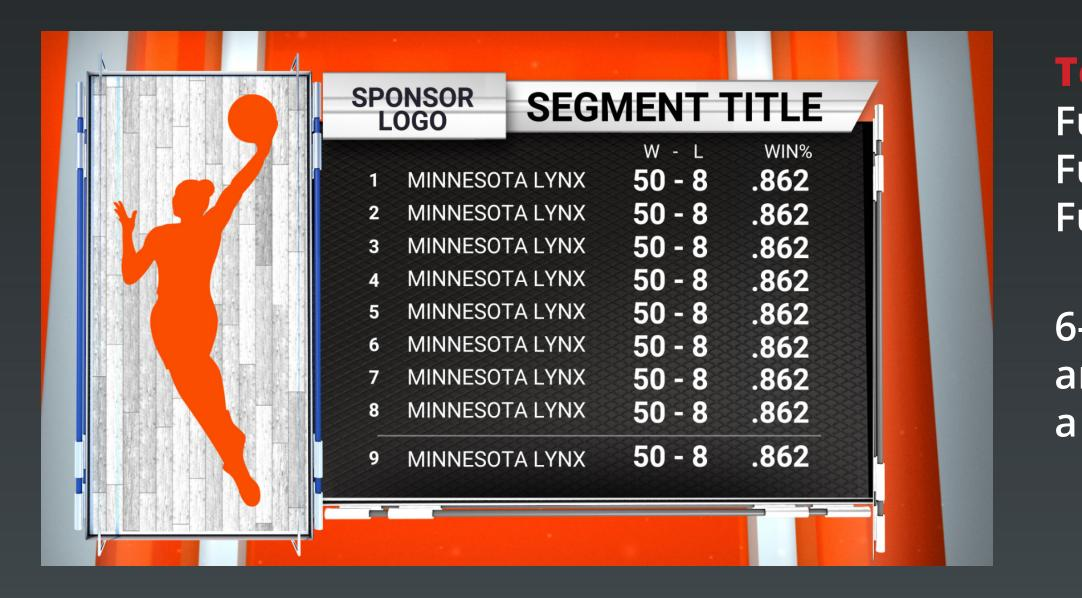
2-6 Stat lines. Use the Player/Team selection expand icon to add stats







Fullscreens






Template Name:

Fullscreen Player Leaders Fullscreen Player Leaders Manual Fullscreen Team Leaders

6-12 Lines. Team Leaders supports 3 columns of stats and Players supports 2. Use "Highlight_Line" to place a line below the selected line number.





Fullscreens

	1 1 1			Allstat	te.		
	NETS					PACERS	;
NETS		00	0		0		
B		NETS PACERS		000 (000 0	4TH TOTAI 00 000 00 000))
BROOKLYN	<u>ХХ</u> ХХ	00		CAT 4 00 X X 00 X X		CAT 1 CAT 00 00 00 00	00 0
	X X X X X X	00	00 00	00 X X 00 X X 00 X X	(00 00	00 0
			30 00				






Template Name:

Fullscreen_Boxscore

"NumberOfLines" 2-5 players "NumberOfColumns" 2-4 columns "HideScoreByQuarter" will had that section If scorebyquarters is hidden then Team Lines at the bottom can be used.



13



Scoreboards & Locators



Template Name:

Rollout_Score/Go To Break graphic




Template Name: Titlecard

Use Logo_X/Y Scale to scale the network Logo. Use .45 for both to start. For Commissioner's Cup use .7 and .7. Both values always need to be the same.



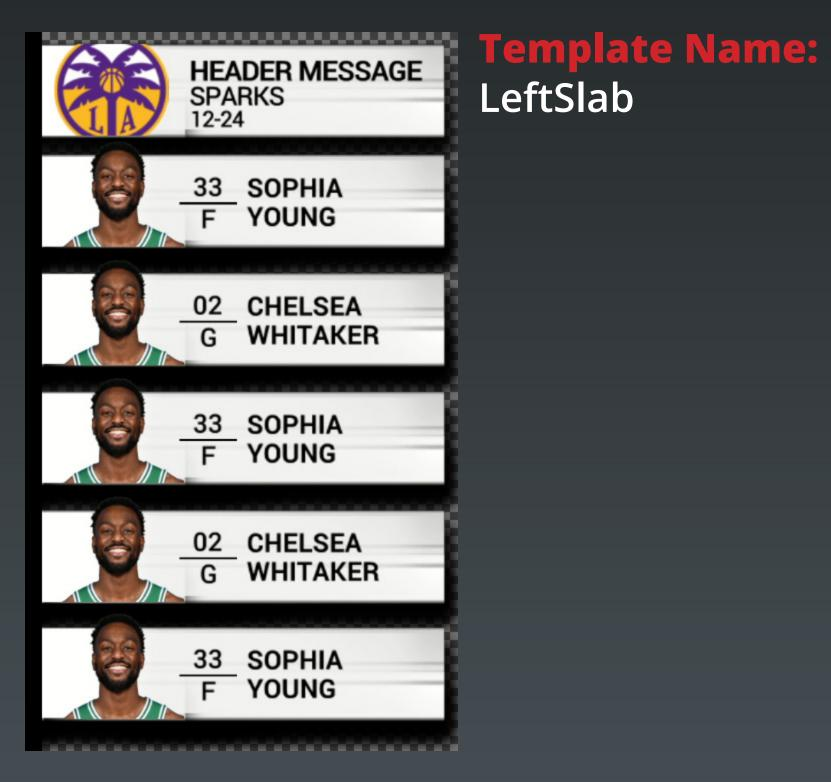


Break_Countdown_Clock

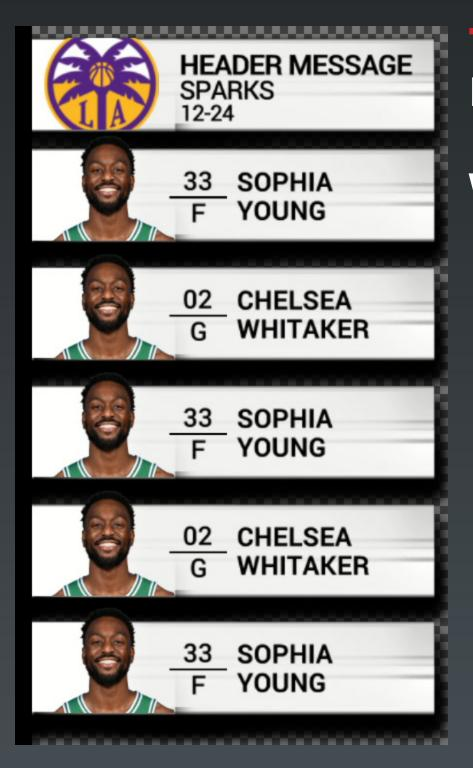




Slabs








Template Name:

RightSlab

We play on with scorebug on air









HEAD TO WINBA.COM TO LEARN MORE ABOUT THE CUP



Template Name:

Generic Banner 1920x1080

