DAKTRONICS GAMEDAY BASEBALL SOFTWARE

INSTALLATION & OPERATION MANUAL

ED-13979 Rev 09 25 September 2019





Copyright © 2008-2019

All rights reserved. While every precaution has been taken in the preparation of this manual, the publisher assumes no responsibility for errors or omissions. No part of this book covered by the copyrights hereon may be reproduced or copied in any form or by any means—graphic, electronic, or mechanical, including photocopying, taping, or information storage and retrieval systems—without written permission of the publisher.

Daktronics trademarks are property of Daktronics, Inc. All other trademarks are property of their respective companies.

Table of Contents

1	Introduction	1
	Software Overview	1
	Major Features	1
	Software Requirements	1
	Software Conventions	2
2	Installation	3
	Downloading from the Internet	3
	Registering the Software	3
3	Operation	4
	Creating a New MLB Season in DakStats	4
	GameDay Baseball User Interface	5
	GameDay Baseball Configuration	6
	Team Tab	7
	Communication Tab	7
	File Downloads	8
	Start	8
	Setting Up Today's Game	9
	Manual Download	9
	Setup on Internet Computer	9
	Setup on DakStats Computer	10
	Manual Download Procedure	10
	All Star Games	11
	Postseason Stats	12
Α	GameDay Basic Catalog	13
В	GameDay Premium Catalog	
С	Elias Ingame Cheat Sheet	
	GameDay Baseball ITFs	02



1 Introduction

The purpose of this manual is to assist with the installation and operation of the Daktronics GameDay Baseball application.

The manual includes the following main sections:

- Introduction covers the basic information about the program and this manual. Take time to read the introduction as it defines terms and explains concepts used throughout the manual.
- **Installation** describes the software installation procedures.
- Operation details the specific operation of the application.
- Appendix contains supplemental information about or for the application.

Software Overview

The GameDay Baseball application downloads and converts season statistics from Major League Baseball® Advanced Media (MLBAM) and season/career statistics from the Elias Sports Bureau (ESB) into formats used by Daktronics display controllers. GameDay Baseball is used in conjunction with DakStats Baseball to provide users with the latest season stats and rosters for each game.

Major Features

The major features of the GameDay Baseball application are listed below:

- Downloads team rosters and season stats from MLBAM
- Downloads standings and leaders from MLBAM
- Downloads situational stats from the ESB
- Converts all data into a database useable by Daktronics display controllers through the Daktronics Scoring-Timing Interface (DSTI)
- Converts data from ESB that can be used to update in-game situational statistics
- Integration with DakStats Baseball for up-to-date rosters and season stats when setting up seasons and new games

Software Requirements

- Microsoft Windows® XP/Vista/7 or higher Operating System
- CPU and RAM must at least be equal to minimum requirements of operating system
- Internet connection for automatic downloads
- Additional serial ports or networking may be needed based on interface requirements

The GameDay Baseball application will typically be loaded onto a computer system that already contains other Daktronics software, such as the main display control computer.

Software Conventions

This manual contains the following software conventions and terminology:

Bold	Indicates an item that requires direct action, such as clicking, pressing, selecting, or formatting. Also used for reference items within the manual, such as figures or sections, as well as other documents and notes.
Italics	Indicates onscreen text or labels that are not clickable.
[Brackets]	Represents a keyboard key that needs to be pressed.
"Quotes"	Text or commands that may be typed. Quotes also indicate folder names.
Click	Press and release the left mouse button.
Double-click	Press and release the left mouse button twice.
Right-click	Press and release the right mouse button.
Select	Highlight or mark, such as by placing a check mark in a nearby box; clicking will not necessarily perform an action.
>	Followed by (example: File > Open).

2 Installation

Downloading from the Internet

- 1. Download the GameDay Baseball program.
 - a. Open an Internet browser and go to http://dakfiles.daktronics.com/downloads/Sports Products/ GameDay%20Baseball/
 - **b.** Click on the "GameDayBaseballInstall.exe" file.
 - **c.** In the window that appears, click **Run**. If an additional window opens, click **Run** once more.



Figure 1: Icon

- 2. Follow the on-screen instructions.
- 3. Click Finish when done.
- 4. Double-click the desktop icon (Figure 1) to open the program.*

*Note for Windows 7 users: In order to properly open and register the program, it is necessary to right-click the desktop icon and select **Run as administrator**. Once the program is registered, it may be opened simply by double-clicking the icon.

Registering the Software

When the GameDay Baseball application is first opened, a new software license (**Figure 2**) must be obtained in order for the program to work.

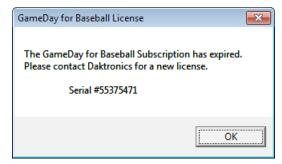


Figure 2: License Screen

- 1. Email the Serial Number to <u>professionalservices@daktronics.com</u> and a license file will be emailed back upon proof of payment.
- 2. Save the license file to "C:\Program Files\Daktronics\GameDay Baseball" (or "C:\Program Files (x86)\Daktronics\GameDay Baseball" for Windows 7)

Note: Without a subscription, the application will not start. If using Windows 7, the program will start without registration; however, until it is running as an administrator and registered, the program will be locked to downloading and converting season stats only.

3 Operation

Operation of the GameDay Baseball program is streamlined by using XML files from MLB.com and Elias Sports Bureau (ESB). Once a season has been properly configured, the entire pregame download process can be completed with a click of a button.

This section of the manual on program operation is broken into seven main sections:

- Creating a New MLB Season in DakStats
- GameDay Baseball User Interface
- GameDay Baseball Configuration
- Setting Up Today's Game
- Manual Download Procedure
- All Star Games
- Postseason Stats

Creating a New MLB Season in DakStats

Before beginning, there must be at least one season set up in DakStats Baseball.

Note: If the current season has already been created, skip ahead to the next section.

- In DakStats Baseball, go to Configure > Season and System Preferences (Figure 3).
- 2. On the **Seasons** tab, click **Add**, and the *New Season* window will appear (**Figure 4**).
- 3. Type in a descriptive Season Title.
- 4. Select the Default Play Entry Mode:
 - Play-By-Play: Simple mode offers the most detailed way to enter descriptions of plays as they happen.
 - Box score: Inning by Inning keeps track of scoring and stats for each inning.
 - **Box score: Game Total** shows the running totals of scores and stats in the game.
- 5. Set the Rules File to "Rules_MLB.ini", and set the Default Gender to Male.
- 6. Click OK, and then click Yes.
- The GameDay Baseball Configuration window will appear (Figure 6). Select the desired League, Team, and Opponent (Automatic). Refer to GameDay Baseball Configuration (p.6).
- **8.** Click **OK** to exit the GameDay Baseball Configuration window.
- **9.** Click **OK** to exit the System Preferences window.

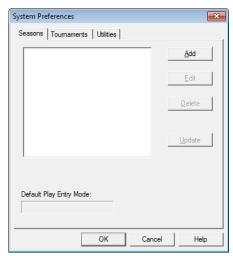


Figure 3: DakStats Season Preferences

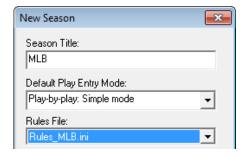


Figure 4: DakStats New Season

Note: When GameDay Baseball is opened, it will default to the last season that was created in DakStats. To change the season, refer to **GameDay Baseball Configuration (p.6)**.

GameDay Baseball User Interface

The GameDay Baseball user interface displays the status of downloading and converting the files of necessary game information (**Figure 5**). The converted files are then stored in a common folder to be used by the Daktronics Scoring-Timing Interface (DSTI), DakStats Baseball, and StatVision.

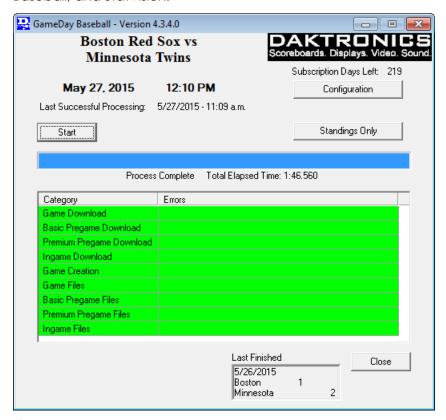


Figure 5: Main Application Screen

The main application screen contains the following buttons and information:

- The Start button is used to begin the download and file conversion process.
- The **Standings Only** button is used to just download standings and leaders, so that they may be updated more often without overwriting any current game stats.

Note: The **Start** and **Standings Only** buttons are disabled if no game is scheduled for the day or if no season is set up. After the download and conversion process begins, the buttons will say **Cancel**, and the process may be stopped by clicking them.

- The **Configuration** button opens a window to adjust several options related to team, league, and season selection as well as how to set up the download process. Refer to **GameDay Baseball Configuration (p.6)**.
- The **Close** button immediately exits the program.

Category

- Game Creation shows the status of setting up a new game within DakStats Baseball. Refer to **Setting Up Today's Game (p.9)**.
- Game Download shows the status of downloading the rosters and season stats for both teams.

- Basic Pregame Download shows the status of downloading the standings and leaders from MLB.com.
- Premium Pregame Download shows the status of downloading standings and leaders as well as Hot/Nots, matchups, and schedules from ESB.
- Ingame Download shows the status of downloading situational stats for every player on both teams.
- Game Files shows the status of converting the roster and season stat files.
- Basic Pregame Files shows the status of converting the standings and leaders files from MLB.com.
- Premium Pregame Files shows the status of converting the standings, leaders, and additional pregame content files from ESB.
- Ingame Files shows the status of converting the situational stat files.

Errors

- If any errors occur in the above processes, the *Category* will turn red and a message will appear in the *Errors* column. If a game is created for a date other than the current calendar date, the *Errors* column will display a message stating so, and the *Game Creation* list item will turn yellow.
- When GameDay Baseball first opens, it will check to see if there are any scheduled games that day for the most recently changed team and season.
 - If no game is found, a message will appear stating Failed to get today's game.
 - If a game is found, the teams playing, the date, and the game time will be visible on the main application screen.

Note: Games may be created for other dates by clicking the **Date Change** button on the **Communication** tab of the *GameDay Baseball Configuration* window . Refer to **GameDay Baseball Configuration (p.6)**.

- Subscription Days Left shows the number of days remaining before the current license subscription expires.
- Last Successful Processing shows the last time the files have been downloaded and converted.
- Last Finished Game shows the date and scores of the last completed game found for the chosen team; used to verify the files are up-to-date and ready for download.

GameDay Baseball Configuration

The GameDay Baseball Configuration (**Figure 6**) may be accessed within GameDay Baseball itself and via DakStats Baseball.

To access the configuration within GameDay Baseball:

- 1. Open the GameDay Baseball application.
- 2. On the main application screen, click **Configuration** to open the GameDay Baseball Configuration window.

To access the configuration via DakStats Baseball:

- 1. Open the DakStats Baseball application.
- 2. Go to Configure > Season and System Preferences.
- 3. Select a Season that needs modification, and then click Edit.
- **4.** Be sure to set the Rules File to "Rules_MLB.ini", and then click **OK** to open the GameDay Baseball Configuration window.

Team Tab

Use the Team tab (Figure 6) to select the desired team stats to download.

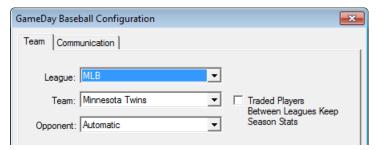


Figure 6: GameDay Baseball Configuration - Team Tab

Select the appropriate League, and be sure to select the home team in the Team drop-down list. Leave Opponent set to **Automatic**.

MLB ONLY: By default, traded players between leagues (AL & NL) will have their season stats reset and only include stats in their new league. To allow players to retain all their season stats across both leagues, check the box marked **Traded Players Between Leagues Keep Season Stats**.

Note: If a league other than MLB is selected, a checkbox will appear (Figure 7) to allow downloading of MLB Standings/Leaders for affiliated teams.

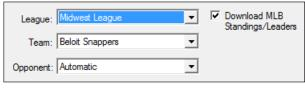


Figure 7: Download MLB Standings/Leaders

It is possible to select any other team within the league for the *Opponent* if the wrong opposing team has been set in the schedule. The next time GameDay Baseball is opened, *Opponent* will be back on **Automatic** so the schedule can be followed.

When the *Opponent* team is selected manually, a *Game Type* field will appear (**Figure 8**). Select between **Post-Season** or **Regular Season** stats as needed.



Figure 8: Game Type

Communication Tab

Use the Communication tab (Figure 9) to configure options for the download process.

Season: This will be the season in which new games are created. Click the drop-down list to select a different season if applicable.

Date Change: Use this function to download information using teams for a game from a date other than the current calendar day.

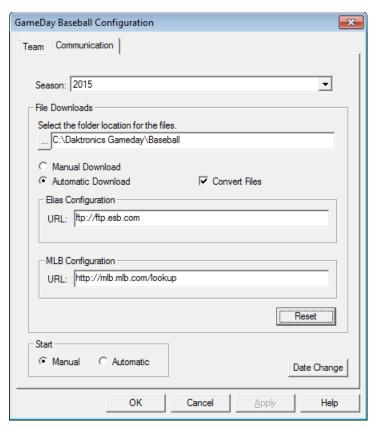


Figure 9: GameDay Baseball Configuration - Communcation Tab

File Downloads

- Select the folder location for the files: Here it is possible to change the destination of the downloaded files. It is recommended to keep the default location.
- Manual Download/Automatic Download: Switch these settings if GameDay Baseball is not on the same computer as DakStats Baseball. Refer to Manual Download (p.9).
- Convert Files: Uncheck the box if GameDay Baseball is not on the same computer as DakStats Baseball. Refer to Manual Download (p.9).
- Elias Configuration URL: This is the site to which GameDay Baseball connects for downloading the ESB files.
- MLB Configuration URL: This is the site to which GameDay Baseball connects for downloading the MLB files.
- Reset: Returns the Elias and MLB Configuration URLs to the default addresses.

Start

- Manual: With **Manual** selected, the **Start** button on the main application screen must be clicked to begin the downloading and converting processes (default).
- Automatic: With **Automatic** selected, the downloading and converting processes will begin as soon as GameDay Baseball is opened and that day's game is found.

Setting Up Today's Game

The following procedure may be used if one computer has a working Internet connection and both GameDay Baseball and DakStats Baseball installed. See **Manual Download (p.9)** if downloaded files must be transferred to a computer that has no Internet access.

Once the season setup and configurations are correct:

- 1. Click the **Start** button on the main application screen of GameDay Baseball.
- 2. Allow the files to be downloaded and converted. Click the **Start** button to try again if any download fails.
- 3. Click Close.
- 4. Open DakStats Baseball if it is not already open.
- **5.** Select the current Season, and two games will be available in the Schedule (**Figure 10**).
- 6. Double-click the Pbp (play-by-play) game to start it with the latest rosters and stats.

Note: The Box Total game is a collection of the current season stats. This game is overwritten and updated with the latest stats after each download. It is not necessary to open the Box Total game; if any stats are incorrect, they may be modified by right-clicking on the player in the roster of an open Pbp game.



Figure 10: Today's Game Setup

Manual Download

The following manual download procedure is required if the computer with DakStats Baseball does not have Internet access, but another computer does. In this instance, GameDay Baseball must be installed on two computers, with one version of the program to download the files and an additional copy of the program to convert the files.

Setup on Internet Computer

- 1. Open GameDay Baseball and click Configuration.
- 2. On the **Team** tab, make sure the League and Team are correct.
- 3. On the Communication tab, uncheck Convert Files, and then click OK.
- **4.** The default location under *Select the folder location for the files* is "C:\Daktronics GameDay\Baseball". The files that are downloaded to this folder must be transferred to the DakStats computer.

If applicable, this location may be set to write to the path of a folder on a USB flash memory drive to make the transfer quicker and easier.

Note: Click **OK** when any messages appear stating the DakStats database isn't open or Failed to set the season. GameDay Baseball still downloads files without setting up a season.

Setup on DakStats Computer

- 1. Open GameDay Baseball and click Configuration.
- 2. On the Communication tab, select Manual Download, and then click OK.
- **3.** The default location under Select the folder location for the files is "C:\Daktronics GameDay\Baseball". This folder is where the downloaded files must be placed.

If applicable, this location may be set to read from the same location on a USB flash drive where the files have been downloaded. Be sure that both computers use the same drive letter for the USB flash memory drive.

Manual Download Procedure

1. On the Internet computer, open GameDay Baseball, and the software will download the information about today's game from the Internet.

Note: The *Errors* column of the main application screen will lock out any columns pertaining to file conversion and game creation (**Figure 11**).

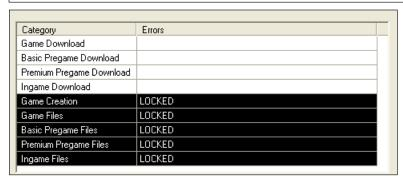


Figure 11: File Conversions Locked

- 2. Click the **Start** button to download the various data files. If any download fails, try again.
- 3. Once the downloads are complete, Copy all the files from the download directory to a USB flash memory drive (Figure 12).
- **4.** On the computer with DakStats Baseball, Paste all the copied files into the download directory ("C:\Daktronics GameDay\Baseball" is the default).
- 5. Open GameDay Baseball on the DakStats computer.

Note: The *Errors* column of the main application screen will lock out any columns pertaining to file downloads (**Figure 12**).

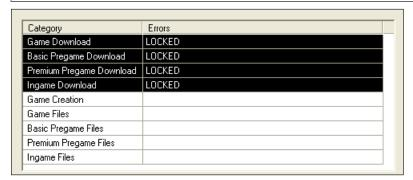


Figure 12: File Downloads Locked

- **6.** Click the **Start** button, and GameDay Baseball will convert the files that were downloaded on the other computer.
- 7. Once the conversions are complete, click Close.
- 8. Open DakStats.
- 9. Go to File > Open Game.
- 10. Select the current Season, and the game for that day will be available in the Select Game drop-down list.

All Star Games

By choosing an "All-Stars" team, the software switches to All Star Mode. To return to regular operation, simply select the home team again.

- 1. Click Configuration.
- 2. Select a League.
- 3. Select an all-stars Team for the chosen league.
- **4.** Leave Opponent set to **Automatic**.
- 5. Click **OK** when finished.

Note: For an All Star game, the *Premium Pregame Download* and *Premium Pregame Files* categories will be disabled (**Figure 13**).

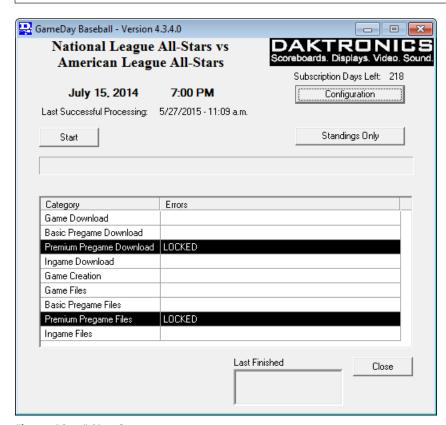


Figure 13: All Star Games

Postseason Stats

For the postseason, the operator has the option to download regular season, playoff, or current series stats for the game. The selection is done using the drop-down box next to the Start button (**Figure 14**).

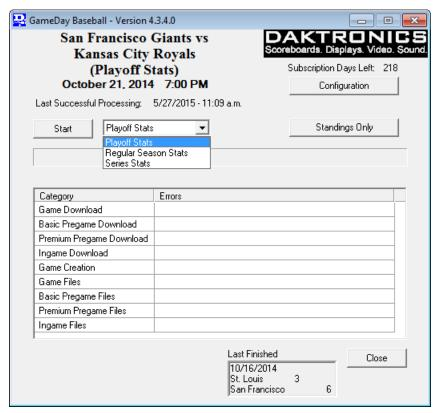


Figure 14: Postseason Stats

Choose from Playoff Stats, Regular Season Stats, or Series Stats, and then click Start.

Note: The **Regular Season Stats** option can be used for the first game of the playoffs to keep the stats from being all zeros. With this option selected, new stats entered during playoff games will NOT be updated.

A GameDay Basic Catalog

Batting (Leaders Request)

American	National	Stat	
2000	3000	Batting Average	
2001	3001	Homeruns	
2002	3002	RBIs	
2003	3003	Runs	
2004	3004	Hits	
2005	3005	Extra Base Hits	
2007	3007	Doubles	
2008	3008	Triples	
2010	3010	Slugging Percentage	
2011	3011	On Base Average	
2012	3012	Total Bases	
2013	3013	Walks	
2018	3018	Stolen Bases	
2060	3060	Hitting Streaks	
10000	11000	Multi-hit Games	
10001	11001	Grand Slams	
10002	11002	Home Batting Average	
10003	11003	Road Batting Average	
10004	11004	RISP Batting Average	
10005	11005	v. Righties Batting Average	
10006	11006	v. Lefties Batting Average	
10007	11007	Day Batting Average	
10008	11008	Night Batting Average	
Fielding (Leaders Request)			

Fielding (Leaders Request)

American	National	Stat
2603	3603	Outfield Assists

Pitching (Leaders Request)

,				
American	National	Stat		
2300	3300	Wins		
2302	3302	Winning Percentage		
2303	3303	Earned Run Average		
2304	3304	Complete Games		
2305	3305	Shutouts		
2306	3306	Saves		
2308	3308	Games Started		
2309	3309	Innings Pitched		
2316	3316	Strikeouts		
2317	3317	Ground Outs		
2336	3336	Opponents Batting Average		
	2300 2302 2303 2304 2305 2306 2308 2309 2316 2317	2300 3300 2302 3302 2303 3303 2304 3304 2305 3305 2306 3306 2308 3308 2309 3309 2316 3316 2317 3317		

2361	3361	Season Winning Streaks
10100	11100	Games Played
10101	11101	Home ERA
10102	11102	Road ERA
10103	11103	Day ERA
10104	11104	Night ERA

Standings	League	Division
American East	A	E
American Central	A	С
American West	A	W
National East	N	Е
National Central	N	С
National West	N	W

B GameDay Premium Catalog

Daktronics GameDay Baseball – Premium Pregame and Ingame Catalog (AL)

BATTING LEADERS	MISC. BATTING LEADERS	2660-69 Shortstops
2000 Batting Average	2100-09 Over the Last 10 Days	2670-79 Left Fielders
2001 Home Runs	2110-19 During the Current Month	2680-89 Center Fielders
2002 Runs Batted In	2120-29 Vs. Left-Handed Pitchers	2690-99 Right Fielders
2003 Runs Scored	2130-39 Vs. Right-Handed Pitchers	2600-09 Outfielders
2004 Hits	2140-49 In Home Games	ends in 0 Highest Fielding Pct.
2005 Extra-Base Hits	2150-59 In Road Games	ends in 3 AssistsOF, 1B
2006 Singles	2160-69 Pinch-Hitting	Double-PlaysP,C,2B, 3B, SS
2007 Doubles		
2008 Triples	ends in 0 Highest Batting Average	LEAGUEWIDE FEATURES
2009 Infield Hits	ends in 2 Home Runs	1010-11 Who's Hot?/Not?AL batters
2010 Slugging Pct.	ends in 3 Runs Batted In	1012-13 Who's Hot?/Not?AL pitchers
2011 On-Base Average	ends in 4 Hits (Pinch-Hitting only)	1020-21 Who's Hot?/Not?NL batters
2012 Total Bases		1022-23 Who's Hot?/Not?NL pitchers
2013 Walks	High Batting Averages	AGUERUUE A BRODARIES
2014 Strikeouts	2190 Runners in Scoring Position	SCHEDULE & PROBABLES
2015 Intentional Walks	2192 2 Outs & Scoring Position 2198 Leading Off Innings (OBA)	0800 Today's AL gamesEastern
2016 Hit By Pitch 2017 Double-Play Ground Outs	2196 Ledding Off Infilings (OBA)	0810 Today's NL gamesEastern 0900 Tomorrow's ALEastern
2018 Stolen Bases	TEAM LEADERS	0910 Tomorrow's NLEastern
2019 Caught Stealing	2800 Batting Average	0710 TOTTOTOW 3 NEEdstern
2020 Go-Ahead RBIs	2801 Home Runs	TEAM-BY-TEAM FEATURES
2021 Late-Inning Go-Ahead RBIs	2802 Runs Batted In	6000-99 Baltimore Orioles
2022 Game-Winning RBIs	2803 Runs Scored	6100-99 Boston Red Sox
2023 2-Hit Games	2804 Hits	6200-99 Chicago White Sox
2024 3-Hit Games	2805 Extra-Base Hits	6300-99 Cleveland Indians
2025 4-Hit Games	2806 Singles	6400-99 Detroit Tigers
2026 5-Hit Games	2807 Doubles	6500-99 Kansas City Royals
2027 Sacrifice Bunts	2808 Triples	6600-99 Los Angeles Angels of Anaheim
2028 Sacrifice Flies	2809 Infield Hits	6700-99 Minnesota Twins
2029 Productive Outs	2810 Slugging Pct.	6800-99 New York Yankees
2030 Games Played	2811 On-Base Average	6900-99 Oakland A's
2031 Games Started	2812 Total bases	7000-99 Seattle Mariners
2032 Complete Games	2813 Walks	7100-99 Tampa Bay Devil Rays
2033 Plate Appearances	2814 Strikeouts	7200-99 Texas Rangers
2034 At-Bats	2815 Intentional Walks	7300-99 Toronto Blue Jays
2035 Games as Pinch-Hitter	2816 Hit By Pitch	7400-99 Arizona Diamondbacks
2036 Games as Pinch-Runner	2817 Double-Play Ground Outs	7500-99 Atlanta Braves
2037 Games as Defensive Substitute	2818 Stolen Bases	7600-99 Chicago Cubs
20/0 Current Hitting Streets	2819 Caught Stealing	7700-99 Cincinnati Reds 7800-99 Colorado Rockies
2060 Current Hitting Streaks	High Batting Averages	7900-99 Florida Marlins
PITCHING LEADERS	2820 Over the Last 10 Days	8000-99 Houston Astros
2300 Wins	2821 During the Current Month	8100-99 Los Angeles Dodgers
2301 Losses	2822 Vs. Left-Handed Pitchers	8200-99 Milwaukee Brewers
	2022 15: 20:: 1:0::0:0:	l .
L 2302 Winning Pct.	2823 Vs. Right-Handed Pitchers	I 8300-99 New York Mets
2302 Winning Pct. 2303 Earned Run Ava.	2823 Vs. Right-Handed Pitchers 2824 Home Games	8300-99 New York Mets 8400-99 Philadelphia Phillies
2302 Winning Pct. 2303 Earned Run Avg. 2304 Complete Games	2823 Vs. Right-Handed Pitchers 2824 Home Games 2825 Road Games	8300-99 New York Mets 8400-99 Philadelphia Phillies 8500-99 Pittsburgh Pirates
2303 Earned Run Avg.	2824 Home Games	8400-99 Philadelphia Phillies
2303 Earned Run Avg. 2304 Complete Games	2824 Home Games 2825 Road Games	8400-99 Philadelphia Phillies 8500-99 Pittsburgh Pirates
2303 Earned Run Avg. 2304 Complete Games 2305 Shutouts 2306 Saves 2307 Blown Saves	2824 Home Games 2825 Road Games 2826 Pinch-Hitting 2827 With Runners in Scoring Pos. 2828 With 2 Outs & Runners On Base	8400-99 Philadelphia Phillies 8500-99 Pittsburgh Pirates 8600-99 St. Louis Cardinals
2303 Earned Run Avg. 2304 Complete Games 2305 Shutouts 2306 Saves 2307 Blown Saves 2308 Games Started	2824 Home Games 2825 Road Games 2826 Pinch-Hitting 2827 With Runners in Scoring Pos. 2828 With 2 Outs & Runners On Base 2829 On-Base Avg. Leading Off Inn.	8400-99 Philadelphia Phillies 8500-99 Pittsburgh Pirates 8600-99 St. Louis Cardinals 8700-99 San Diego Padres
2303 Earned Run Avg. 2304 Complete Games 2305 Shutouts 2306 Saves 2307 Blown Saves 2308 Games Started 2309 Innings Pitched	2824 Home Games 2825 Road Games 2826 Pinch-Hitting 2827 With Runners in Scoring Pos. 2828 With 2 Outs & Runners On Base 2829 On-Base Avg. Leading Off Inn. 2840 Fielding Pct.	8400-99 Philadelphia Phillies 8500-99 Pittsburgh Pirates 8600-99 St. Louis Cardinals 8700-99 San Diego Padres 8800-99 San Francisco Giants 8900-99 Washington Nationals
2303 Earned Run Avg. 2304 Complete Games 2305 Shutouts 2306 Saves 2307 Blown Saves 2308 Games Started 2309 Innings Pitched 2310 Hits	2824 Home Games 2825 Road Games 2826 Pinch-Hitting 2827 With Runners in Scoring Pos. 2828 With 2 Outs & Runners On Base 2829 On-Base Avg. Leading Off Inn. 2840 Fielding Pct. 2841 Errors	8400-99 Philadelphia Phillies 8500-99 Pittsburgh Pirates 8600-99 St. Louis Cardinals 8700-99 San Diego Padres 8800-99 San Francisco Giants 8900-99 Washington Nationals nn00 Tonight's Matchup
2303 Earned Run Avg. 2304 Complete Games 2305 Shutouts 2306 Saves 2307 Blown Saves 2308 Games Started 2309 Innings Pitched 2310 Hits 2311 Home Runs	2824 Home Games 2825 Road Games 2826 Pinch-Hitting 2827 With Runners in Scoring Pos. 2828 With 2 Outs & Runners On Base 2829 On-Base Avg. Leading Off Inn. 2840 Fielding Pct.	8400-99 Philadelphia Phillies 8500-99 Pittsburgh Pirates 8600-99 St. Louis Cardinals 8700-99 San Diego Padres 8800-99 San Francisco Giants 8900-99 Washington Nationals nn00 Tonight's Matchup nn01 Team Profile-Season Rankings
2303 Earned Run Avg. 2304 Complete Games 2305 Shutouts 2306 Saves 2307 Blown Saves 2308 Games Started 2309 Innings Pitched 2310 Hits 2311 Home Runs 2312 Extra-Base Hits	2824 Home Games 2825 Road Games 2826 Pinch-Hitting 2827 With Runners in Scoring Pos. 2828 With 2 Outs & Runners On Base 2829 On-Base Avg. Leading Off Inn. 2840 Fielding Pct. 2841 Errors 2842 Double Plays	8400-99 Philadelphia Phillies 8500-99 Pittsburgh Pirates 8600-99 St. Louis Cardinals 8700-99 San Diego Padres 8800-99 San Francisco Giants 8900-99 Washington Nationals nn00 Tonight's Matchup nn01 Team Profile-Season Rankings nn02 Team Profile-Current Month
2303 Earned Run Avg. 2304 Complete Games 2305 Shutouts 2306 Saves 2307 Blown Saves 2308 Games Started 2309 Innings Pitched 2310 Hits 2311 Home Runs 2312 Extra-Base Hits 2313 Doubles	2824 Home Games 2825 Road Games 2826 Pinch-Hitting 2827 With Runners in Scoring Pos. 2828 With 2 Outs & Runners On Base 2829 On-Base Avg. Leading Off Inn. 2840 Fielding Pct. 2841 Errors 2842 Double Plays 2860 Earned Run Average	8400-99 Philadelphia Phillies 8500-99 Pittsburgh Pirates 8600-99 St. Louis Cardinals 8700-99 San Diego Padres 8800-99 San Francisco Giants 8900-99 Washington Nationals nn00 Tonight's Matchup nn01 Team Profile-Season Rankings nn02 Team Profile-Current Month nn03 Team Profile-Last 10 Days
2303 Earned Run Avg. 2304 Complete Games 2305 Shutouts 2306 Saves 2307 Blown Saves 2308 Games Started 2309 Innings Pitched 2310 Hitis 2311 Home Runs 2312 Extra-Base Hits 2313 Doubles 2314 Triples	2824 Home Games 2825 Road Games 2826 Pinch-Hitting 2827 With Runners in Scoring Pos. 2828 With 2 Outs & Runners On Base 2829 On-Base Avg. Leading Off Inn. 2840 Fielding Pct. 2841 Errors 2842 Double Plays 2860 Earned Run Average 2861 Complete Games	8400-99 Philadelphia Phillies 8500-99 Pittsburgh Pirates 8600-99 St. Louis Cardinals 8700-99 San Diego Padres 8800-99 San Francisco Giants 8900-99 Washington Nationals nn00 Tonight's Matchup nn01 Team Profile-Season Rankings nn02 Team Profile-Current Month nn03 Team Profile-Last 10 Days nn04 Home Games vs. Road Games
2303 Earned Run Avg. 2304 Complete Games 2305 Shutouts 2306 Saves 2307 Blown Saves 2308 Games Started 2309 Innings Pitched 2310 Hitis 2311 Home Runs 2312 Extra-Base Hits 2313 Doubles 2314 Triples 2315 Walks	2824 Home Games 2825 Road Games 2826 Pinch-Hitting 2827 With Runners in Scoring Pos. 2828 With 2 Outs & Runners On Base 2829 On-Base Avg. Leading Off Inn. 2840 Fielding Pct. 2841 Errors 2842 Double Plays 2860 Earned Run Average 2861 Complete Games 2862 Shutouts	8400-99 Philadelphia Phillies 8500-99 Pittsburgh Pirates 8600-99 St. Louis Cardinals 8700-99 San Diego Padres 8800-99 San Francisco Giants 8900-99 Washington Nationals nn00 Tonight's Matchup nn01 Team Profile-Season Rankings nn02 Team Profile-Current Month nn03 Team Profile-Last 10 Days nn04 Home Games vs. Road Games nn05 Season vs. Current Month
2303 Earned Run Avg. 2304 Complete Games 2305 Shutouts 2306 Saves 2307 Blown Saves 2308 Games Started 2309 Innings Pitched 2310 Hits 2311 Home Runs 2312 Extra-Base Hits 2313 Doubles 2314 Triples 2315 Walks 2316 Strikeouts	2824 Home Games 2825 Road Games 2826 Pinch-Hitting 2827 With Runners in Scoring Pos. 2828 With 2 Outs & Runners On Base 2829 On-Base Avg. Leading Off Inn. 2840 Fielding Pct. 2841 Errors 2842 Double Plays 2860 Earned Run Average 2861 Complete Games 2862 Shutouts 2863 Saves	8400-99 Philadelphia Phillies 8500-99 Pittsburgh Pirates 8600-99 St. Louis Cardinals 8700-99 San Diego Padres 8800-99 San Francisco Giants 8900-99 Washington Nationals nn00 Tonight's Matchup nn01 Team Profile-Season Rankings nn02 Team Profile-Current Month nn03 Team Profile-Last 10 Days nn04 Home Games vs. Road Games nn05 Season vs. Current Month nn06 Season vs. Last 10 Days
2303 Earned Run Avg. 2304 Complete Games 2305 Shutouts 2306 Saves 2307 Blown Saves 2308 Games Started 2309 Innings Pitched 2310 Hits 2311 Home Runs 2312 Extra-Base Hits 2313 Doubles 2314 Triples 2315 Walks 2316 Strikeouts 2317 Ground Outs	2824 Home Games 2825 Road Games 2826 Pinch-Hitting 2827 With Runners in Scoring Pos. 2828 With 2 Outs & Runners On Base 2829 On-Base Avg. Leading Off Inn. 2840 Fielding Pct. 2841 Errors 2842 Double Plays 2860 Earned Run Average 2861 Complete Games 2862 Shutouts 2863 Saves 2864 Fewest Blown Saves	8400-99 Philadelphia Phillies 8500-99 Pittsburgh Pirates 8600-99 St. Louis Cardinals 8700-99 San Diego Padres 8800-99 San Francisco Giants 8700-99 Washington Nationals nn00 Tonight's Matchup nn01 Team Profile-Season Rankings nn02 Team Profile-Current Month nn03 Team Profile-Last 10 Days nn04 Home Games vs. Road Games nn05 Season vs. Current Month nn06 Season vs. Last 10 Days nn07 Recent Streak/Slump
2303 Earned Run Avg. 2304 Complete Games 2305 Shutouts 2306 Saves 2307 Blown Saves 2308 Games Started 2309 Innings Pitched 2310 Hits 2311 Home Runs 2312 Extra-Base Hits 2313 Doubles 2314 Triples 2315 Walks 2316 Strikeouts	2824 Home Games 2825 Road Games 2826 Pinch-Hitting 2827 With Runners in Scoring Pos. 2828 With 2 Outs & Runners On Base 2829 On-Base Avg. Leading Off Inn. 2840 Fielding Pct. 2841 Errors 2842 Double Plays 2860 Earned Run Average 2861 Complete Games 2862 Shutouts 2863 Saves	8400-99 Philadelphia Phillies 8500-99 Pittsburgh Pirates 8600-99 St. Louis Cardinals 8700-99 San Diego Padres 8800-99 San Francisco Giants 8900-99 Washington Nationals nn00 Tonight's Matchup nn01 Team Profile-Season Rankings nn02 Team Profile-Current Month nn03 Team Profile-Last 10 Days nn04 Home Games vs. Road Games nn05 Season vs. Current Month nn06 Season vs. Last 10 Days
2303 Earned Run Avg. 2304 Complete Games 2305 Shutouts 2306 Saves 2307 Blown Saves 2308 Games Started 2309 Innings Pitched 2310 Hitis 2311 Home Runs 2312 Extra-Base Hits 2313 Doubles 2314 Triples 2315 Walks 2316 Strikeouts 2317 Ground Outs 2318 Hy Outs	2824 Home Games 2825 Road Games 2826 Pinch-Hitting 2827 With Runners in Scoring Pos. 2828 With 2 Outs & Runners On Base 2829 On-Base Avg. Leading Off Inn. 2840 Fielding Pct. 2841 Errors 2842 Double Plays 2860 Earned Run Average 2861 Complete Games 2862 Shutouts 2863 Saves 2864 Fewest Blown Saves 2865 Fewest Hits Allowed	8400-99 Philadelphia Phillies 8500-99 Pittsburgh Pirates 8600-99 St. Louis Cardinals 8700-99 San Diego Padres 8800-99 San Francisco Giants 8900-99 Washington Nationals nn00 Tonight's Matchup nn01 Team Profile-Season Rankings nn02 Team Profile-Current Month nn03 Team Profile-Last 10 Days nn04 Home Games vs. Road Games nn05 Season vs. Current Month nn06 Season vs. Last 10 Days nn07 Recent Streak/Slump nn08 Who's Hot?
2303 Earned Run Avg. 2304 Complete Games 2305 Shutouts 2306 Saves 2307 Blown Saves 2308 Games Started 2309 Innings Pitched 2310 Hitis 2311 Home Runs 2312 Extra-Base Hits 2313 Doubles 2314 Triples 2315 Walks 2316 Strikeouts 2317 Ground Outs 2318 Fly Outs 2319 Double-Play Ground Outs	2824 Home Games 2825 Road Games 2826 Pinch-Hitting 2827 With Runners in Scoring Pos. 2828 With 2 Outs & Runners On Base 2829 On-Base Avg. Leading Off Inn. 2840 Fielding Pct. 2841 Errors 2842 Double Plays 2860 Earned Run Average 2861 Complete Games 2862 Shutouts 2863 Saves 2864 Fewest Blown Saves 2865 Fewest Hits Allowed 2866 Fewest Home Runs Allowed	8400-99 Philadelphia Phillies 8500-99 Pittsburgh Pirates 8600-99 St. Louis Cardinals 8700-99 San Diego Padres 8800-99 San Francisco Giants 8900-99 Washington Nationals nn00 Tonight's Matchup nn01 Team Profile-Season Rankings nn02 Team Profile-Current Month nn03 Team Profile-Last 10 Days nn04 Home Games vs. Road Games nn05 Season vs. Current Month nn06 Season vs. Last 10 Days nn07 Recent Streak/Slump nn08 Who's Hot?
2303 Earned Run Avg. 2304 Complete Games 2305 Shutouts 2306 Saves 2307 Blown Saves 2308 Games Started 2309 Innings Pitched 2310 Hits 2311 Home Runs 2312 Extra-Base Hits 2313 Doubles 2314 Triples 2315 Walks 2316 Strikeouts 2317 Ground Outs 2318 Ply Outs 2319 Double-Play Ground Outs 2320 Stolen Bases	2824 Home Games 2825 Road Games 2826 Pinch-Hitting 2827 With Runners in Scoring Pos. 2828 With 2 Outs & Runners On Base 2829 On-Base Avg. Leading Off Inn. 2840 Fielding Pct. 2841 Errors 2842 Double Plays 2860 Earned Run Average 2861 Complete Games 2862 Shutouts 2863 Saves 2864 Fewest Blown Saves 2865 Fewest Hits Allowed 2867 Fewest Extra-Base Hits Allowed	8400-99 Philadelphia Phillies 8500-99 Pittsburgh Pirates 8600-99 St. Louis Cardinals 8700-99 San Diego Padres 8800-99 San Francisco Giants 8900-99 Washington Nationals nn00 Tonight's Matchup nn01 Team Profile-Season Rankings nn02 Team Profile-Current Month nn03 Team Profile-Last 10 Days nn04 Home Games vs. Road Games nn05 Season vs. Current Month nn06 Season vs. Last 10 Days nn07 Recent Streak/Slump nn08 Who's Hot? nn09 Who's Not?
2303 Earned Run Avg. 2304 Complete Games 2305 Shutouts 2306 Saves 2307 Blown Saves 2308 Games Started 2309 Innings Pitched 2310 Hits 2311 Home Runs 2312 Extra-Base Hits 2313 Doubles 2314 Triples 2315 Walks 2316 Strikeouts 2317 Ground Outs 2318 Fly Outs 2319 Double-Play Ground Outs 2320 Stolen Bases 2321 Caught Stealing	2824 Home Games 2825 Road Games 2826 Pinch-Hitting 2827 With Runners in Scoring Pos. 2828 With 2 Outs & Runners On Base 2829 On-Base Avg. Leading Off Inn. 2840 Fielding Pct. 2841 Errors 2842 Double Plays 2860 Earned Run Average 2861 Complete Games 2862 Shutouts 2863 Saves 2864 Fewest Blown Saves 2865 Fewest Hits Allowed 2866 Fewest Extra-Base Hits Allowed 2867 Fewest Extra-Base Hits Allowed 2868 Fewest Doubles Allowed	8400-99 Philadelphia Phillies 8500-99 Pittsburgh Pirates 8600-99 St. Louis Cardinals 8700-99 San Diego Padres 8800-99 San Francisco Giants 8700-99 Washington Nationals nn00 Tonight's Matchup nn01 Team Profile-Season Rankings nn02 Team Profile-Current Month nn03 Team Profile-Last 10 Days nn04 Home Games vs. Road Games nn05 Season vs. Current Month nn06 Season vs. Last 10 Days nn07 Recent Streak/Slump nn08 Who's Hot? nn09 Who's Not? All-Time Franchise Leaders
2303 Earned Run Avg. 2304 Complete Games 2305 Shutouts 2306 Saves 2307 Blown Saves 2308 Games Started 2309 Innings Pitched 2310 Hits 2311 Home Runs 2312 Extra-Base Hits 2313 Doubles 2314 Triples 2315 Walks 2316 Strikeouts 2317 Ground Outs 2318 Fly Outs 2319 Double-Play Ground Outs 2320 Stolen Bases 2321 Caught Stealing 2322 Pickoffs 2323 Balks 2324 Wild Pitches	2824 Home Games 2825 Road Games 2826 Pinch-Hitting 2827 With Runners in Scoring Pos. 2828 With 2 Outs & Runners On Base 2829 On-Base Avg. Leading Off Inn. 2840 Fielding Pct. 2841 Errors 2842 Double Plays 2860 Earned Run Average 2861 Complete Games 2862 Shutouts 2863 Saves 2864 Fewest Blown Saves 2865 Fewest Hits Allowed 2866 Fewest Home Runs Allowed 2867 Fewest Doubles Allowed 2868 Fewest Doubles Allowed 2868 Fewest Triples Allowed	8400-99 Philadelphia Phillies 8500-99 Pittsburgh Pirates 8600-99 St. Louis Cardinals 8700-99 San Diego Padres 8800-99 San Francisco Giants 8900-99 Washington Nationals nn00 Tonight's Matchup nn01 Team Profile-Season Rankings nn02 Team Profile-Current Month nn03 Team Profile-Last 10 Days nn04 Home Games vs. Road Games nn05 Season vs. Current Month nn06 Season vs. Last 10 Days nn07 Recent Streak/Slump nn08 Who's Hot? nn09 Who's Not? All-Time Franchise Leaders Batting Fielding Nn10 Games nn30 Games Nn11 Batting Avg. nn31 Starts
2303 Earned Run Avg. 2304 Complete Games 2305 Shutouts 2306 Saves 2307 Blown Saves 2308 Games Started 2309 Innings Pitched 2310 Hits 2311 Home Runs 2312 Extra-Base Hits 2313 Doubles 2314 Triples 2315 Walks 2316 Strikeouts 2317 Ground Outs 2318 Fly Outs 2319 Double-Play Ground Outs 2319 Double-Play Ground Outs 2320 Stolen Bases 2321 Caught Stealing 2322 Pickoffs 2323 Balks 2324 Wild Pitches 2325 Hit By Pitch	2824 Home Games 2825 Road Games 2826 Pinch-Hitting 2827 With Runners in Scoring Pos. 2828 With 2 Outs & Runners On Base 2829 On-Base Avg. Leading Off Inn. 2840 Fielding Pct. 2841 Errors 2842 Double Plays 2860 Earned Run Average 2861 Complete Games 2862 Shutouts 2863 Saves 2864 Fewest Blown Saves 2865 Fewest Hits Allowed 2866 Fewest Home Runs Allowed 2867 Fewest Doubles Allowed 2869 Fewest Doubles Allowed 2869 Fewest Walks Allowed 2871 Strikeouts 2872 Double-Play Ground Outs	8400-99 Philadelphia Phillies 8500-99 Pittsburgh Pirates 8600-99 St. Louis Cardinals 8700-99 San Diego Padres 8800-99 San Francisco Giants 8900-99 Washington Nationals nn00 Tonight's Matchup nn01 Team Profile-Season Rankings nn02 Team Profile-Current Month nn03 Team Profile-Last 10 Days nn04 Home Games vs. Road Games nn05 Season vs. Current Month nn06 Season vs. Last 10 Days nn07 Recent Streak/Slump nn08 Who's Hot? nn09 Who's Not? All-Time Franchise Leaders Batting Fielding Nn10 Games nn30 Games Nn11 Batting Avg. nn31 Starts Nn12 Home Runs nn32 Wins
2303 Earned Run Avg. 2304 Complete Games 2305 Shutouts 2306 Saves 2307 Blown Saves 2308 Games Started 2309 Innings Pitched 2310 Hits 2311 Home Runs 2312 Extra-Base Hits 2313 Doubles 2314 Triples 2315 Walks 2316 Strikeouts 2317 Ground Outs 2318 Fly Outs 2319 Double-Play Ground Outs 2320 Stolen Bases 2321 Caught Stealing 2322 Pickoffs 2323 Balks 2324 Wild Pitches	2824 Home Games 2825 Road Games 2826 Pinch-Hitting 2827 With Runners in Scoring Pos. 2828 With 2 Outs & Runners On Base 2829 On-Base Avg. Leading Off Inn. 2840 Fielding Pct. 2841 Errors 2842 Double Plays 2860 Earned Run Average 2861 Complete Games 2862 Shutouts 2863 Saves 2864 Fewest Blown Saves 2865 Fewest Hits Allowed 2867 Fewest Extra-Base Hits Allowed 2868 Fewest Triples Allowed 2869 Fewest Triples Allowed 2870 Fewest Walks Allowed 2871 Strikeouts 2872 Double-Play Ground Outs 2873 Stolen Bases Allowed	8400-99 Philadelphia Phillies 8500-99 Pittsburgh Pirates 8600-99 St. Louis Cardinals 8700-99 San Diego Padres 8800-99 San Francisco Giants 8900-99 Washington Nationals nn00 Tonight's Matchup nn01 Team Profile-Season Rankings nn02 Team Profile-Current Month nn03 Team Profile-Last 10 Days nn04 Home Games vs. Road Games nn05 Season vs. Current Month nn06 Season vs. Last 10 Days nn07 Recent Streak/Slump nn08 Who's Hot? nn09 Who's Not? All-Time Franchise Leaders Batting Fielding Nn10 Games nn31 Games Nn11 Batting Avg. Nn12 Home Runs Nn32 Wins Nn13 RBIs nn33 Losses
2303 Earned Run Avg. 2304 Complete Games 2305 Shutouts 2306 Saves 2307 Blown Saves 2308 Games Started 2309 Innings Pitched 2310 Hits 2311 Home Runs 2312 Extra-Base Hits 2313 Doubles 2314 Triples 2315 Walks 2316 Strikeouts 2317 Ground Outs 2318 Ply Outs 2319 Double-Play Ground Outs 2320 Stolen Bases 2321 Caught Stealing 2322 Pickoffs 2323 Bolks 2324 Wild Pitches 2325 Intentional Walks	2824 Home Games 2825 Road Games 2825 Road Games 2826 Pinch-Hitting 2827 With Runners in Scoring Pos. 2828 With 2 Outs & Runners On Base 2829 On-Base Avg. Leading Off Inn. 2840 Fielding Pct. 2841 Errors 2842 Double Plays 2860 Earned Run Average 2861 Complete Games 2862 Shutouts 2863 Saves 2864 Fewest Blown Saves 2865 Fewest Hits Allowed 2866 Fewest Extra-Base Hits Allowed 2867 Fewest Extra-Base Hits Allowed 2869 Fewest Triples Allowed 2869 Fewest Walks Allowed 2871 Strikeouts 2873 Stolen Bases Allowed 2873 Stolen Bases Allowed 2874 Opp. Runners Caught Stealing	8400-99 Philadelphia Phillies 8500-99 Pittsburgh Pirates 8600-99 St. Louis Cardinals 8700-99 San Diego Padres 8800-99 San Francisco Giants 8900-99 Washington Nationals nn00 Tonight's Matchup nn01 Team Profile-Season Rankings nn02 Team Profile-Current Month nn03 Team Profile-Last 10 Days nn04 Home Games vs. Road Games nn05 Season vs. Current Month nn06 Season vs. Last 10 Days nn07 Recent Streak/Slump nn08 Who's Hot? nn09 Who's Not? All-Time Franchise Leaders Batting Fielding Nn10 Games nn30 Games Nn11 Batting Avg. nn31 Starts Nn12 Home Runs nn32 Wins Nn13 RBIs nn33 Losses Nn14 Runs Scored nn34 Wining Pct.
2303 Earned Run Avg. 2304 Complete Games 2305 Shutouts 2306 Saves 2307 Blown Saves 2308 Games Started 2309 Innings Pitched 2310 Hits 2311 Home Runs 2312 Extra-Base Hits 2313 Doubles 2314 Triples 2315 Walks 2316 Strikeouts 2317 Ground Outs 2318 Fly Outs 2319 Double-Play Ground Outs 2318 Plouble-Play Ground Outs 2320 Stolen Bases 2321 Caught Stealing 2322 Pickoffs 2323 Balks 2324 Wild Pitches 2325 Hit By Pitch 2326 Intentional Walks 2330 Hits per 9 Innings	2824 Home Games 2825 Road Games 2826 Pinch-Hitting 2827 With Runners in Scoring Pos. 2828 With 2 Outs & Runners On Base 2829 On-Base Avg. Leading Off Inn. 2840 Fielding Pct. 2841 Errors 2842 Double Plays 2860 Earned Run Average 2861 Complete Games 2862 Shutouts 2863 Saves 2864 Fewest Blown Saves 2865 Fewest Hits Allowed 2866 Fewest Home Runs Allowed 2867 Fewest Extra-Base Hits Allowed 2868 Fewest Doubles Allowed 2869 Fewest Triples Allowed 2870 Fewest Walks Allowed 2871 Strikeouts 2872 Double-Play Ground Outs 2873 Stolen Bases Allowed 2874 Opp. Runners Caught Stealing 2875 Pickoffs	8400-99 Philadelphia Phillies 8500-99 Pittsburgh Pirates 8600-99 St. Louis Cardinals 8700-99 San Diego Padres 8800-99 San Francisco Giants 8700-99 Washington Nationals nn00 Tonight's Matchup nn01 Team Profile-Season Rankings nn02 Team Profile-Current Month nn03 Team Profile-Last 10 Days nn04 Home Games vs. Road Games nn05 Season vs. Current Month nn06 Season vs. Last 10 Days nn07 Recent Streak/Slump nn08 Who's Hot? nn09 Who's Not? All-Time Franchise Leaders Batting Fielding Nn10 Games nn30 Games Nn11 Batting Avg. nn31 Starts Nn12 Home Runs nn32 Wins Nn13 RBIs nn33 Losses Nn14 Runs Scored nn34 Winning Pct. Nn15 Hits nn35 ERA
2303 Earned Run Avg. 2304 Complete Games 2305 Shutouts 2306 Saves 2307 Blown Saves 2308 Games Started 2309 Innings Pitched 2310 Hits 2311 Home Runs 2312 Extra-Base Hits 2313 Doubles 2314 Triples 2315 Walks 2316 Strikeouts 2317 Ground Outs 2318 Fly Outs 2318 Fly Outs 2319 Double-Play Ground Outs 2320 Stolen Bases 2321 Caught Stealing 2322 Pickoffs 2323 Balks 2324 Wild Pitches 2325 Hit By Pitch 2326 Intentional Walks 2330 Hits per 9 Innings 2331 Walks per 9 Innings	2824 Home Games 2825 Road Games 2826 Pinch-Hitting 2827 With Runners in Scoring Pos. 2828 With 2 Outs & Runners On Base 2829 On-Base Avg. Leading Off Inn. 2840 Fielding Pct. 2841 Errors 2842 Double Plays 2860 Earned Run Average 2861 Complete Games 2862 Shutouts 2863 Saves 2864 Fewest Blown Saves 2865 Fewest Hits Allowed 2866 Fewest Home Runs Allowed 2867 Fewest Extra-Base Hits Allowed 2868 Fewest Doubles Allowed 2869 Fewest Walks Allowed 2871 Strikeouts 2872 Double-Play Ground Outs 2873 Stolen Bases Allowed 2874 Opp. Runners Caught Stealing 2875 Pickoffs 2876 Balks	8400-99 Philadelphia Phillies 8500-99 Pittsburgh Pirates 8600-99 St. Louis Cardinals 8700-99 San Diego Padres 8800-99 San Francisco Giants 8900-99 Washington Nationals nn00 Tonight's Matchup nn01 Team Profile-Season Rankings nn02 Team Profile-Last 10 Days nn04 Home Games vs. Road Games nn05 Season vs. Current Month nn06 Season vs. Last 10 Days nn07 Recent Streak/Slump nn08 Who's Hot? nn09 Who's Not? All-Time Franchise Leaders Batting Fielding Nn10 Games nn30 Games Nn11 Batting Avg. nn31 Starts Nn12 Home Runs nn32 Wins Nn13 RBIs nn33 Losses Nn14 Runs Scored Nn15 Hits nn35 ERA Nn16 Extra-Base Hits nn36 Complete Gms
2303 Earned Run Avg. 2304 Complete Games 2305 Shutouts 2306 Saves 2307 Blown Saves 2308 Games Started 2309 Innings Pitched 2310 Hitis 2311 Home Runs 2312 Extra-Base Hits 2313 Doubles 2314 Triples 2315 Walks 2316 Strikeouts 2317 Ground Outs 2318 Ity Outs 2319 Double-Play Ground Outs 2320 Stolen Bases 2321 Caught Stealing 2322 Pickoffs 2323 Balks 2324 Wild Pitches 2325 Hit By Pitch 2326 Intentional Walks 2330 Hits per 9 Innings 2331 Walks per 9 Innings 2332 Strikeouts per 9 Innings	2824 Home Games 2825 Road Games 2826 Pinch-Hitting 2827 With Runners in Scoring Pos. 2828 With 2 Outs & Runners On Base 2829 On-Base Avg. Leading Off Inn. 2840 Fielding Pct. 2841 Errors 2842 Double Plays 2860 Earned Run Average 2861 Complete Games 2862 Shutouts 2863 Saves 2864 Fewest Blown Saves 2865 Fewest Hits Allowed 2867 Fewest Hits Allowed 2867 Fewest Triples Allowed 2869 Fewest Triples Allowed 2870 Fewest Wilks Allowed 2871 Strikeouts 2872 Double-Play Ground Outs 2873 Stolen Bases Allowed 2875 Pickoffs 2876 Bolks 2877 Wild Pitches	8400-99 Philadelphia Phillies 8500-99 Pittsburgh Pirates 8600-99 St. Louis Cardinals 8700-99 San Diego Padres 8800-99 San Francisco Giants 8900-99 Washington Nationals nn00 Tonight's Matchup nn01 Team Profile-Season Rankings nn02 Team Profile-Current Month nn03 Team Profile-Last 10 Days nn04 Home Games vs. Road Games nn05 Season vs. Current Month nn06 Season vs. Last 10 Days nn07 Recent Streak/Slump nn08 Who's Hot? nn09 Who's Not? All-Time Franchise Leaders Batting Fielding Nn10 Games nn30 Games Nn11 Batting Avg. nn31 Starts Nn12 Home Runs nn32 Wins Nn13 RBIs nn33 Losses Nn14 Runs Scored nn34 Wining Pct. Nn15 Hits nn35 ERA Nn16 Extra-Base Hits nn36 Complete Gms Nn17 Singles
2303 Earned Run Avg. 2304 Complete Games 2305 Shutouts 2306 Saves 2307 Blown Saves 2308 Games Started 2309 Innings Pitched 2310 Hits 2311 Home Runs 2312 Extra-Base Hits 2313 Doubles 2314 Triples 2315 Walks 2316 Strikeouts 2317 Ground Outs 2318 Fly Outs 2319 Double-Play Ground Outs 2319 Double-Play Ground Outs 2320 Stolen Bases 2321 Caught Stealing 2322 Pickoffs 2323 Bolks 2324 Wild Pitches 2325 Hit By Pitch 2326 Intentional Walks 2330 Hits per 9 Innings 2331 Walks per 9 Innings 2331 Valks per 9 Innings 2332 Strikeouts per 9 Innings 2332 Strikeouts per 9 Innings	2824 Home Games 2825 Road Games 2826 Pinch-Hitting 2827 With Runners in Scoring Pos. 2828 With 2 Outs & Runners On Base 2829 On-Base Avg. Leading Off Inn. 2840 Fielding Pct. 2841 Errors 2842 Double Plays 2860 Earned Run Average 2861 Complete Games 2862 Shutouts 2863 Saves 2864 Fewest Blown Saves 2864 Fewest Blown Saves 2866 Fewest Hits Allowed 2867 Fewest Extra-Base Hits Allowed 2868 Fewest Doubles Allowed 2869 Fewest Triples Allowed 2870 Fewest Walks Allowed 2871 Strikeouts 2872 Double-Play Ground Outs 2873 Stolen Bases Allowed 2875 Pickoffs 2876 Balks 2877 Wild Pitches 2878 Hit By Pitch Highs	8400-99 Philadelphia Phillies 8500-99 Pittsburgh Pirates 8600-99 St. Louis Cardinals 8700-99 San Diego Padres 8800-99 San Francisco Giants 8900-99 Washington Nationals nn00 Tonight's Matchup nn01 Team Profile-Season Rankings nn02 Team Profile-Current Month nn03 Team Profile-Last 10 Days nn04 Home Games vs. Road Games nn05 Season vs. Current Month nn06 Season vs. Last 10 Days nn07 Recent Streak/Slump nn08 Who's Hot? nn09 Who's Not? All-Time Franchise Leaders Batting Fielding Nn10 Games nn30 Games Nn11 Batting Avg. nn31 Starts Nn11 Batting Avg. nn31 Starts Nn13 RBIs nn32 Wins Nn13 RBIs nn34 Wining Pct. Nn15 Hits nn35 ERA Nn16 Extra-Base Hits nn36 Complete Gms Nn17 Singles nn37 Shutouts
2303 Earned Run Avg. 2304 Complete Games 2305 Shutouts 2306 Saves 2307 Blown Saves 2308 Games Started 2309 Innings Pitched 2310 Hitis 2311 Home Runs 2312 Extra-Base Hits 2313 Doubles 2314 Triples 2315 Walks 2316 Strikeouts 2317 Ground Outs 2318 Ity Outs 2319 Double-Play Ground Outs 2320 Stolen Bases 2321 Caught Stealing 2322 Pickoffs 2323 Balks 2324 Wild Pitches 2325 Hit By Pitch 2326 Intentional Walks 2330 Hits per 9 Innings 2331 Walks per 9 Innings 2332 Strikeouts per 9 Innings	2824 Home Games 2825 Road Games 2826 Pinch-Hitting 2827 With Runners in Scoring Pos. 2828 With 2 Outs & Runners On Base 2829 On-Base Avg. Leading Off Inn. 2840 Fielding Pct. 2841 Errors 2842 Double Plays 2860 Earned Run Average 2861 Complete Games 2862 Shutouts 2863 Saves 2864 Fewest Blown Saves 2865 Fewest Hits Allowed 2867 Fewest Hits Allowed 2867 Fewest Triples Allowed 2869 Fewest Triples Allowed 2870 Fewest Wilks Allowed 2871 Strikeouts 2872 Double-Play Ground Outs 2873 Stolen Bases Allowed 2875 Pickoffs 2876 Bolks 2877 Wild Pitches	8400-99 Philadelphia Phillies 8500-99 Pittsburgh Pirates 8600-99 St. Louis Cardinals 8700-99 San Diego Padres 8800-99 San Francisco Giants 8700-99 Washington Nationals nn00 Tonight's Matchup nn01 Team Profile-Season Rankings nn02 Team Profile-Current Month nn03 Team Profile-Last 10 Days nn04 Home Games vs. Road Games nn05 Season vs. Current Month nn06 Season vs. Last 10 Days nn07 Recent Streak/Slump nn08 Who's Hot? nn09 Who's Not? All-Time Franchise Leaders Batting Fielding Nn10 Games nn30 Games Nn11 Batting Avg. nn31 Starts Nn12 Home Runs nn32 Wins Nn13 RBIs nn33 Losses Nn14 Runs Scored nn34 Winning Pct. Nn15 Hits nn35 ERA Nn16 Extra-Base Hits nn36 Complete Gms Nn17 Singles nn37 Shutouts Nn18 Doubles nn38 Saves Nn19 Triples nn39 Strikeouts
2303 Earned Run Avg. 2304 Complete Games 2305 Shutouts 2306 Saves 2307 Blown Saves 2308 Games Started 2309 Innings Pitched 2310 Hitls 2311 Home Runs 2312 Extra-Base Hits 2313 Doubles 2314 Triples 2315 Walks 2316 Strikeouts 2317 Ground Outs 2318 Fly Outs 2318 Fly Outs 2319 Double-Play Ground Outs 2320 Stolen Bases 2321 Caught Stealing 2322 Pickoffs 2323 Balks 2324 Wild Pitches 2325 Hitl By Pitch 2326 Intentional Walks 2330 Hits per 9 Innings 2331 Walks per 9 Innings 2331 Walks per 9 Innings 2332 Strikeouts per 9 Innings 2334 Base Runners per 9 Innings 2334 Bose Runners per 9 Innings 2336 Opp. Batting Average	2824 Home Games 2825 Road Games 2826 Pinch-Hitting 2827 With Runners in Scoring Pos. 2828 With 2 Outs & Runners On Base 2829 On-Base Avg. Leading Off Inn. 2840 Fielding Pct. 2841 Errors 2842 Double Plays 2860 Earned Run Average 2861 Complete Games 2862 Shutouts 2863 Saves 2864 Fewest Blown Saves 2865 Fewest Hits Allowed 2867 Fewest Extra-Base Hits Allowed 2867 Fewest Doubles Allowed 2869 Fewest Doubles Allowed 2870 Fewest Walks Allowed 2871 Strikeouts 2872 Double-Play Ground Outs 2873 Stolen Bases Allowed 2874 Opp. Runners Caught Stealing 2875 Pickoffs 2876 Balks 2877 Wild Pitches 2878 Hit By Pitch Highs 2879 Intentional Walks	8400-99 Philadelphia Phillies 8500-99 Pittsburgh Pirates 8600-99 St. Louis Cardinals 8700-99 San Diego Padres 8800-99 San Francisco Giants 8900-99 Washington Nationals nn00 Tonight's Matchup nn01 Team Profile-Season Rankings nn02 Team Profile-Last 10 Days nn04 Home Games vs. Road Games nn05 Season vs. Current Month nn06 Season vs. Last 10 Days nn07 Recent Streak/Slump nn08 Who's Hot? nn09 Who's Not? All-Time Franchise Leaders Batting Fielding Nn10 Games nn30 Games Nn11 Batting Avg. nn31 Starts Nn12 Home Runs nn32 Wins Nn13 RBIs nn33 Losses Nn14 Runs Scored nn34 Wining Pct. Nn15 Hits nn35 ERA Nn16 Extra-Base Hits nn36 Complete Gms Nn17 Singles nn38 Saves Nn19 Tiples nn39 Strikeouts Nn20 Walks
2303 Earned Run Avg. 2304 Complete Games 2305 Shutouts 2306 Saves 2307 Blown Saves 2308 Games Started 2309 Innings Pitched 2310 Hits 2311 Home Runs 2312 Extra-Base Hits 2313 Doubles 2314 Triples 2315 Walks 2316 Strikeouts 2317 Ground Outs 2318 Fly Outs 2319 Double-Play Ground Outs 2319 Double-Play Ground Outs 2320 Stolen Bases 2321 Caught Stealing 2322 Pickoffs 2323 Bolks 2324 Wild Pitches 2325 Hit By Pitch 2326 Intentional Walks 2330 Hits per 9 Innings 2331 Walks per 9 Innings 2331 Valks per 9 Innings 2332 Strikeouts per 9 Innings 2332 Strikeouts per 9 Innings	2824 Home Games 2825 Road Games 2826 Pinch-Hitting 2827 With Runners in Scoring Pos. 2828 With 2 Outs & Runners On Base 2829 On-Base Avg. Leading Off Inn. 2840 Fielding Pct. 2841 Errors 2842 Double Plays 2860 Earned Run Average 2861 Complete Games 2862 Shutouts 2863 Saves 2864 Fewest Blown Saves 2865 Fewest Hits Allowed 2866 Fewest Home Runs Allowed 2867 Fewest Extra-Base Hits Allowed 2869 Fewest Triples Allowed 2870 Fewest Wilks Allowed 2871 Strikeouts 2872 Double-Play Ground Outs 2873 Stolen Bases Allowed 2875 Pickoffs 2876 Polkoffs 2876 Balks 2877 Wild Pitches 2878 Ith By Pitch Highs 2879 Intentional Walks FIELDING LEADERS	8400-99 Philadelphia Phillies 8500-99 Pittsburgh Pirates 8600-99 St. Louis Cardinals 8700-99 San Diego Padres 8800-99 San Francisco Giants 8900-99 Washington Nationals nn00 Tonight's Matchup nn01 Team Profile-Season Rankings nn02 Team Profile-Current Month nn03 Team Profile-Last 10 Days nn04 Home Games vs. Road Games nn05 Season vs. Current Month nn06 Season vs. Last 10 Days nn07 Recent Streak/Slump nn08 Who's Hot? nn09 Who's Not? All-Time Franchise Leaders Batting Fielding Nn10 Games nn30 Games Nn11 Batting Avg. nn31 Starts Nn12 Home Runs nn32 Wins Nn13 RBIs nn33 Losses Nn14 Runs Scored nn34 Wining Pct. Nn15 Hits nn35 ERA Nn16 Extra-Base Hits nn36 Complete Gms Nn17 Singles nn37 Shutouts Nn18 Doubles nn38 Saves Nn19 Triples nn39 Strikeouts
2303 Earned Run Avg. 2304 Complete Games 2305 Shutouts 2306 Saves 2307 Blown Saves 2308 Games Started 2309 Innings Pitched 2310 Hits 2311 Home Runs 2312 Extra-Base Hits 2313 Doubles 2314 Triples 2315 Walks 2316 Strikeouts 2317 Ground Outs 2318 Fly Outs 2319 Double-Play Ground Outs 2319 Double-Play Ground Outs 2320 Stolen Bases 2321 Caught Stealing 2322 Pickoffs 2323 Balks 2324 Wild Pitches 2325 Hit By Pitch 2326 Intentional Walks 2330 Hits per 9 Innings 2331 Walks per 9 Innings 2331 Walks per 9 Innings 2332 Strikeouts per 9 Innings 2332 Strikeouts per 9 Innings 23334 Base Runners per 9 Innings 2336 Opp. Batting Average	2824 Home Games 2825 Road Games 2826 Pinch-Hitting 2827 With Runners in Scoring Pos. 2828 With 2 Outs & Runners On Base 2829 On-Base Avg. Leading Off Inn. 2840 Fielding Pct. 2841 Errors 2842 Double Plays 2860 Earned Run Average 2861 Complete Games 2862 Shuhouts 2863 Saves 2864 Fewest Blown Saves 2865 Fewest Hits Allowed 2866 Fewest Home Runs Allowed 2867 Fewest Extra-Base Hits Allowed 2868 Fewest Doubles Allowed 2869 Fewest Triples Allowed 2870 Fewest Walks Allowed 2871 Strikeouts 2872 Double-Play Ground Outs 2873 Stolen Bases Allowed 2874 Opp. Runners Caught Stealing 2875 Pickoffs 2876 Balks 2877 Wild Pitches 2878 Hit By Pitch Highs 2879 Intentional Walks FIELDING LEADERS 2610-19 Pitchers	8400-99 Philadelphia Phillies 8500-99 Pittsburgh Pirates 8600-99 St. Louis Cardinals 8700-99 San Diego Padres 8800-99 San Francisco Giants 8900-99 Washington Nationals nn00 Tonight's Matchup nn01 Team Profile-Season Rankings nn02 Team Profile-Last 10 Days nn04 Home Games vs. Road Games nn05 Season vs. Current Month nn06 Season vs. Last 10 Days nn07 Recent Streak/Slump nn08 Who's Hot? nn09 Who's Not? All-Time Franchise Leaders Batting Fielding Nn10 Games nn30 Games Nn11 Batting Avg. nn31 Starts Nn12 Home Runs nn32 Wins Nn13 RBIs nn33 Losses Nn14 Runs Scored nn34 Wining Pct. Nn15 Hits nn35 ERA Nn16 Extra-Base Hits nn36 Complete Gms Nn17 Singles nn38 Saves Nn19 Tiples nn39 Strikeouts Nn20 Walks
2303 Earned Run Avg. 2304 Complete Games 2305 Shutouts 2306 Saves 2307 Blown Saves 2308 Games Started 2309 Innings Pitched 2310 Hits 2311 Home Runs 2312 Extra-Base Hits 2313 Doubles 2314 Triples 2315 Walks 2316 Strikeouts 2317 Ground Outs 2318 Fly Outs 2319 Double-Play Ground Outs 2318 Fly Outs 2319 Double-Play Ground Outs 2320 Stolen Bases 2321 Caught Stealing 2322 Pickoffs 2323 Balks 2324 Wild Pitches 2325 Hit By Pitch 2326 Intentional Walks 2330 Hits per 9 Innings 2331 Walks per 9 Innings 2331 Walks per 9 Innings 2334 Base Runners per 9 Innings 2334 Base Runners per 9 Innings 2336 Opp. Batting Average 2340 Best Batting Support	2824 Home Games 2825 Road Games 2826 Pinch-Hitting 2827 With Runners in Scoring Pos. 2828 With 2 Outs & Runners On Base 2829 On-Base Avg. Leading Off Inn. 2840 Fielding Pct. 2841 Errors 2842 Double Plays 2860 Earned Run Average 2861 Complete Games 2862 Shutouts 2863 Saves 2864 Fewest Blown Saves 2865 Fewest Hits Allowed 2866 Fewest Home Runs Allowed 2867 Fewest Extra-Base Hits Allowed 2868 Fewest Doubles Allowed 2869 Fewest Triples Allowed 2870 Fewest Walks Allowed 2871 Strikeouts 2872 Double-Play Ground Outs 2873 Stolen Bases Allowed 2874 Opp. Runners Caught Stealing 2875 Pickoffs 2876 Balks 2877 Wild Pitches 2878 Hit By Pitch Highs 2879 Intentional Walks FIELDING LEADERS 2620-29 Catchers	8400-99 Philadelphia Phillies 8500-99 Pittsburgh Pirates 8600-99 St. Louis Cardinals 8700-99 San Diego Padres 8800-99 San Francisco Giants 8900-99 Washington Nationals nn00 Tonight's Matchup nn01 Team Profile-Season Rankings nn02 Team Profile-Current Month nn03 Team Profile-Last 10 Days nn04 Home Games vs. Road Games nn05 Season vs. Current Month nn06 Season vs. Last 10 Days nn07 Recent Streak/Slump nn08 Who's Hot? nn09 Who's Not? All-Time Franchise Leaders Batting Fielding Nn10 Games nn30 Games Nn11 Batting Avg. nn31 Starts Nn12 Home Runs nn32 Wins Nn13 RBIs nn33 Losses Nn14 Runs Scored nn34 Wining Pct. Nn15 Hits nn35 ERA Nn16 Extra-Base Hits nn36 Complete Gms Nn18 Doubles nn38 Saves Nn19 Triples nn39 Strikeouts Nn20 Walks Nn21 Strikeouts
2303 Earned Run Avg. 2304 Complete Games 2305 Shutouts 2306 Saves 2307 Blown Saves 2308 Games Started 2309 Innings Pitched 2310 Hits 2311 Home Runs 2312 Extra-Base Hits 2313 Doubles 2314 Triples 2315 Walks 2316 Strikeouts 2317 Ground Outs 2318 Fly Outs 2319 Double-Play Ground Outs 2319 Double-Play Ground Outs 2320 Stolen Bases 2321 Caught Stealing 2322 Pickoffs 2323 Balks 2324 Wild Pitches 2325 Hit By Pitch 2326 Intentional Walks 2330 Hits per 9 Innings 2331 Walks per 9 Innings 2331 Walks per 9 Innings 2332 Strikeouts per 9 Innings 2332 Strikeouts per 9 Innings 23334 Base Runners per 9 Innings 2336 Opp. Batting Average	2824 Home Games 2825 Road Games 2826 Pinch-Hitting 2827 With Runners in Scoring Pos. 2828 With 2 Outs & Runners On Base 2829 On-Base Avg. Leading Off Inn. 2840 Fielding Pct. 2841 Errors 2842 Double Plays 2860 Earned Run Average 2861 Complete Games 2862 Shutouts 2863 Saves 2864 Fewest Blown Saves 2865 Fewest Hits Allowed 2867 Fewest Extra-Base Hits Allowed 2867 Fewest Extra-Base Hits Allowed 2869 Fewest Triples Allowed 2870 Fewest Walks Allowed 2871 Strikeouts 2872 Double-Play Ground Outs 2873 Stolen Bases Allowed 2874 Opp. Runners Caught Stealing 2875 Pickoffs 2876 Balks 2877 Wild Pitches 2878 Hit By Pitch Highs 2879 Intentional Walks FIELDING LEADERS 2610-19 Pitchers 2620-29 Catchers 2630-39 First Basemen	8400-99 Philadelphia Phillies 8500-99 Pittsburgh Pirates 8600-99 St. Louis Cardinals 8700-99 San Diego Padres 8800-99 San Francisco Giants 8900-99 Washington Nationals nn00 Tonight's Matchup nn01 Team Profile-Season Rankings nn02 Team Profile-Current Month nn03 Team Profile-Last 10 Days nn04 Home Games vs. Road Games nn05 Season vs. Current Month nn06 Season vs. Current Month nn06 Season vs. Last 10 Days nn07 Recent Streak/Slump nn08 Who's Hot? nn09 Who's Not? All-Time Franchise Leaders Batting Fielding Nn10 Games nn30 Games Nn11 Batting Avg. nn31 Starts Nn12 Home Runs nn32 Wins Nn13 RBIs nn33 Losses Nn14 Runs Scored nn34 Wining Pct. Nn15 Hits nn35 ERA Nn16 Extra-Base Hits nn36 Complete Gms Nn17 Singles nn37 Shutouts Nn18 Doubles nn38 Saves Nn19 Triples nn39 Strikeouts Nn20 Walks Nn21 Strikeouts Nn22 Stolen Bases All-Time Leaders: HR Wins Losses
2303 Earned Run Avg. 2304 Complete Games 2305 Shutouts 2306 Saves 2307 Blown Saves 2308 Games Started 2309 Innings Pitched 2310 Hits 2311 Home Runs 2312 Extra-Base Hits 2313 Doubles 2314 Triples 2315 Walks 2316 Strikeouts 2317 Ground Outs 2318 Fly Outs 2319 Double-Play Ground Outs 2318 Fly Outs 2319 Double-Play Ground Outs 2320 Stolen Bases 2321 Caught Stealing 2322 Pickoffs 2323 Balks 2324 Wild Pitches 2325 Hit By Pitch 2326 Intentional Walks 2330 Hits per 9 Innings 2331 Walks per 9 Innings 2331 Walks per 9 Innings 2334 Base Runners per 9 Innings 2334 Base Runners per 9 Innings 2336 Opp. Batting Average 2340 Best Batting Support	2824 Home Games 2825 Road Games 2826 Pinch-Hitting 2827 With Runners in Scoring Pos. 2828 With 2 Outs & Runners On Base 2829 On-Base Avg. Leading Off Inn. 2840 Fielding Pct. 2841 Errors 2842 Double Plays 2860 Earned Run Average 2861 Complete Games 2862 Shutouts 2863 Saves 2864 Fewest Blown Saves 2864 Fewest Hits Allowed 2867 Fewest Hits Allowed 2867 Fewest Extra-Base Hits Allowed 2868 Fewest Doubles Allowed 2869 Fewest Triples Allowed 2870 Fewest Walks Allowed 2871 Strikeouts 2872 Double-Play Ground Outs 2873 Stolen Bases Allowed 2875 Pickoffs 2876 Balks 2877 Wild Pitches 2878 Hit By Pitch Highs 2879 Intentional Walks FIELDING LEADERS 2610-19 Pitchers 2620-29 Catchers 2620-29 Catchers 2640-49 Second Basemen	8400-99 Philadelphia Phillies 8500-99 Pittsburgh Pirates 8600-99 St. Louis Cardinals 8700-99 San Diego Padres 8800-99 San Francisco Giants 8900-99 Washington Nationals nn00 Tonight's Matchup nn01 Team Profile-Season Rankings nn02 Team Profile-Current Month nn03 Team Profile-Last 10 Days nn04 Home Games vs. Road Games nn05 Season vs. Current Month nn06 Season vs. Last 10 Days nn07 Recent Streak/Slump nn08 Who's Hot? nn09 Who's Not? All-Time Franchise Leaders Batting Fielding Nn10 Games nn30 Games Nn11 Batting Avg. nn31 Starts Nn13 RBIs nn33 Cosses Nn14 Runs Scored nn34 Wining Pct. Nn15 Hits nn35 ERA Nn16 Extra-Base Hits nn36 Complete Gms Nn17 Singles nn37 Shutouts Nn18 Doubles nn38 Saves Nn19 Triples nn39 Strikeouts Nn20 Walks Nn21 Strikeouts Nn22 Stolen Bases All-Time Leaders: HR Wins Losses At Home Ballpark nn50 nn51 nn52
2303 Earned Run Avg. 2304 Complete Games 2305 Shutouts 2306 Saves 2307 Blown Saves 2308 Games Started 2309 Innings Pitched 2310 Hits 2311 Home Runs 2312 Extra-Base Hits 2313 Doubles 2314 Triples 2315 Walks 2316 Strikeouts 2317 Ground Outs 2318 Fly Outs 2319 Double-Play Ground Outs 2318 Fly Outs 2319 Double-Play Ground Outs 2320 Stolen Bases 2321 Caught Stealing 2322 Pickoffs 2323 Balks 2324 Wild Pitches 2325 Hit By Pitch 2326 Intentional Walks 2330 Hits per 9 Innings 2331 Walks per 9 Innings 2331 Walks per 9 Innings 2334 Base Runners per 9 Innings 2334 Base Runners per 9 Innings 2336 Opp. Batting Average 2340 Best Batting Support	2824 Home Games 2825 Road Games 2826 Pinch-Hitting 2827 With Runners in Scoring Pos. 2828 With 2 Outs & Runners On Base 2829 On-Base Avg. Leading Off Inn. 2840 Fielding Pct. 2841 Errors 2842 Double Plays 2860 Earned Run Average 2861 Complete Games 2862 Shutouts 2863 Saves 2864 Fewest Blown Saves 2865 Fewest Hits Allowed 2867 Fewest Extra-Base Hits Allowed 2867 Fewest Extra-Base Hits Allowed 2869 Fewest Triples Allowed 2870 Fewest Walks Allowed 2871 Strikeouts 2872 Double-Play Ground Outs 2873 Stolen Bases Allowed 2874 Opp. Runners Caught Stealing 2875 Pickoffs 2876 Balks 2877 Wild Pitches 2878 Hit By Pitch Highs 2879 Intentional Walks FIELDING LEADERS 2610-19 Pitchers 2620-29 Catchers 2630-39 First Basemen	8400-99 Philadelphia Phillies 8500-99 Pittsburgh Pirates 8600-99 St. Louis Cardinals 8700-99 San Diego Padres 8800-99 San Francisco Giants 8900-99 Washington Nationals nn00 Tonight's Matchup nn01 Team Profile-Season Rankings nn02 Team Profile-Current Month nn03 Team Profile-Last 10 Days nn04 Home Games vs. Road Games nn05 Season vs. Current Month nn06 Season vs. Current Month nn06 Season vs. Last 10 Days nn07 Recent Streak/Slump nn08 Who's Hot? nn09 Who's Not? All-Time Franchise Leaders Batting Fielding Nn10 Games nn30 Games Nn11 Batting Avg. nn31 Starts Nn12 Home Runs nn32 Wins Nn13 RBIs nn33 Losses Nn14 Runs Scored nn34 Wining Pct. Nn15 Hits nn35 ERA Nn16 Extra-Base Hits nn36 Complete Gms Nn17 Singles nn37 Shutouts Nn18 Doubles nn38 Saves Nn19 Triples nn39 Strikeouts Nn20 Walks Nn21 Strikeouts Nn22 Stolen Bases All-Time Leaders: HR Wins Losses

BATTER LOWER-THIRDS nn34 Distribution of Outs nn35 Distribution of Outs (career) ('nn' is uniform number) nn36 First Batter Faced (BA/HR/RB/BB) indicates stats that update live nn39 Inherited Runners nn00 *BA/HR/RBI: Overall nn40 Pitches Thrown per Start nn41 First-Pitch Strikes nn02 *BA/HR/RBI: Current Month nn03 BA/HR/RBI: Streak/Slump nn42 *After an 0-2 Count nn43 *After a 2-0 Count nn04 BA/HR/RBI: Current Series nn05 *Season Pinch-Hitting nn50 Opposing Pitchers Batting (career) nn06 *Career Pinch-Hitting nn51 (reserved for pitchers' fielding) nn07 *Season vs. Today's Opponent nn52 Last Hit by an Opposing Pitcher nn53 Last HR by an Opposing Pitcher nn54 Last RBI by an Opposing Pitcher nn08 *Career vs. Today's Opponent nn09 *Career vs. Today's Ballpark nn55 Last Walk by an Opposing Pitcher nn56 Opposing Pitchers Batting (sea) nn50-59 Fielding at Each Position (51-Pitcher, 52-Catcher, etc.) nn80 Career Starting (G/W/L/S/ERA) nn60 First-Pitch Swings nn81 Career Starting (IP/H/W/SO) nn61 *With 2 Strikes nn82 Career Relieving (G/W/L/S/ERA) nn62 *After an 0-2 Count nn83 Career Relieving (IP/H/W/SO) nn63 *After a 2-0 Count nn98 Season at Park (G/W/L/S/ERA) nn64 Swinging at 3-0 Pitches nn99 Season at Park (IP/H/W/SO) nn70 *Career Batting Totals nn71 *Stolen Bases (season) MANAGER LOWER-THIRDS nn72 *Stolen Bases (career) 9800 Career W-L Record nn73 *Career with Bases Loaded 9801 Record With Current Team nn74 RBI Pct.: 3B/Less Than 2 Outs 9802 Vs. Today's Opposing Team nn75 Current/One Year Ago 9803 Vs. Today's Opposing Mgr. 9804 Career in One-Run Games nn76 *Last Month/This Month nn77 *At Home/On the Road 9805 Career in Extra-Inning Games nn78 *Vs. Left-/Right-Handers nn79 *Runners On/Bases Empty TEAM'S LOWER-THIRDS BA/HR/RBI nn80 Current Streak (if 5+ games) BA/Ranks nn81 *Vs. Left-Handed Pitchers Batting 1st 9841 nn82 *Vs. Right-Handed Pitchers 9842 Batting 2nd 9812 nn83 *In Home Games Batting 3rd 9813 9843 nn84 *In Road Games Batting 4th 9814 9844 Batting 5th nn85 *Runners in Scoring Position 9845 9815 nn86 *2 Outs/Runners in Scoring Pos. Battina 6th 9816 9846 nn87 Late-Inning Pressure Situations Batting 7th 9817 9847 nn88 *In the 7th Inning Or Later 9848 Batting 8th 9818 nn89 Last 3-HR Game Batting 9th 9819 9849 nn90 Last 2-HR Game Designated Hitters 9820 9850 nn91 Next Stolen base **Pitchers** 9821 9851 nn92 Next Double Catchers 9822 9852 9853 nn93 Next Triple 1st Basemen 9823 nn94 Next Home Run 2nd Basemen 9824 9854 nn95 Sacrifice Bunts This Season 3rd Basemen 9855 9825 nn96 Next 2-Hit Game Shortstops 9826 9856 nn97 Next 3-Hit Game Left Fielders 9827 9857 nn98 Next 4-Hit Game 9858 Center Fielders 9828 Right Fielders nn99 Next 5-Hit Game 9829 9859 Vs. Left-Handers 9830 9860 Vs. Right-Handers nnpp *Batter-vs.-Pitcher Matchups 9861 ('pp' = pitcher's uniform number) Home Games 9832 9862 **Road Games** 9833 9863 PITCHER LOWER-THIRDS Scoring Position 9834 9864 2 Out/Scoring Pos. 9835 9865 ('nn' is uniform number) With 2 Strikes 9836 9866 nn00 *Season (G/W/L/S/ERA) Pinch-Hitters 9827 9867 nn01 *Season (IP/H/W/SO) League MLB nn02 *Career (G/W/L/S/ERA) Rank Rank nn03 *Career (IF/H/W/SO) Starting Pitchers 9838 9868 nn04 *Career v Opp. (G/W/L/S/ERA) 9839 9869 Relief Pitchers nn05 *Career v Opp. (IP/H/W/SO) nn06 *Career at Park (G/W/L/S/ERA) 9870/9871 Leading/Trailing After 6 Inn. nn07 *Career at Park (IP/H/W/SO) 9872/9873 Leading/Trailing After 7 Inn. nn08 *Season vs Opp. (G/W/L/S/ERA) 9874/9875 Leading/Trailing After 8 Inn. nn09 *Season vs Opp. (IP/H/W/SO) 9876 One-Run Games nn10-11 *Season Starting Pitcher 9877 Extra-Inning Games nn12-13 *Season Relief Pitcher nn14 Career Vs. Opponent (SPs) THE LAST TIME nn15 Career Vs. Opponent (SPs) 9880 Scored 10 or More Runs nn16 Career at Ballpark (RPs) 9881 Scored 15 or More Runs nn17 Career at Ballpark (RPs) 9882 Scored 20 or More Runs nn19 Last Outing 9883 Allowed 10 or More Runs nn20 *Base Runners Per 9 Innings 9884 Allowed 15 or More Runs nn21 *Leadoff Batters Reaching Base 9885 Allowed 20 or More Runs nn22 *Double Plays/Opportunities 9886 20 or More Hits nn23 *w/ Runners in Scoring Position 9887 Played 15 or More Innings nn24 *Current/One Year Ago 9888 Played 20 or More Innings nn25 *Last Month/This Month nn26 *Career: 1st Half/2nd Half 9890 2-Home Run Game 9891 3-Home Run Game nn27 *At Home/On the Road 9892 Grand Slam Home Run 9893 Pinch-Hit Home Run nn28 *Vs. Left-/Right-Handers nn29 *Runners On/Bases Empty 9894 Home Run By a Pitcher nn30 First-Inning Runs Allowed 9895 5-Hit Game nn31 ERA By Inning (1-3/4-6 / 7-9) 9896 Hitting For the Cycle nn32 ERA By Inning (career) 9897 Complete-Game No-Hitter

9898 Complete-Game One-Hitter

nn33 *Opposing Base Stealers

Daktronics GameDay Baseball – Premium Pregame and Ingame Catalog (NL)

BATTING LEADERS	MISC. BATTING LEADERS	3660-69 Shortstops
3000 Batting Average	3100-09 Over the Last 10 Days	3670-79 Left Fielders
8001 Home Runs 8002 Runs Batted In	3110-19 During the Current Month 3120-29 Vs. Left-Handed Pitchers	3680-89 Center Fielders
3003 Runs Scored	3130-39 Vs. Right-Handed Pitchers	3690-99 Right Fielders
3004 Hits	3140-49 In Home Games	3600-09 Outfielders ends in 0 Highest Fielding Pct.
3005 Extra-Base Hits	3150-59 In Road Games	ends in 3 AssistsOF, 1B
3006 Singles	3160-69 Pinch-Hitting	Double-PlaysP,C,2B, 3B, SS
3007 Doubles		
3008 Triples	ends in 0 Highest Batting Average	LEAGUEWIDE FEATURES
3009 Infield Hits	ends in 2 Home Runs	1010-11 Who's Hot?/Not?AL batters
3010 Slugging Pct.	ends in 3 Runs Batted In	1012-13 Who's Hot?/Not?AL pitchers
3011 On-Base Average 3012 Total Bases	ends in 4 Hits (Pinch-Hitting only)	1020-21 Who's Hot?/Not?NL batters
3013 Walks	High Batting Averages	1022-23 Who's Hot?/Not?NL pitchers
3014 Strikeouts	3190 Runners in Scoring Position	SCHEDULE & PROBABLES
3015 Intentional Walks	3192 2 Outs & Scoring Position	0800 Today's AL gamesEastern
3016 Hit By Pitch	3198 Leading Off Innings (OBA)	0810 Today's NL gamesEastern
3017 Double-Play Ground Outs		0900 Tomorrow's ALEastern
3018 Stolen Bases	TEAM LEADERS	0910 Tomorrow's NLEastern
3019 Caught Stealing	3800 Batting Average	
3020 Go-Ahead RBIs	3801 Home Runs	TEAM-BY-TEAM FEATURES
3021 Late-Inning Go-Ahead RBIs	3802 Runs Batted In 3803 Runs Scored	6000-99 Baltimore Orioles
3022 Game-Winning RBIs 3023 2-Hit Games	3804 Hits	6100-99 Boston Red Sox
3024 3-Hit Games	3805 Extra-Base Hits	6200-99 Chicago White Sox 6300-99 Cleveland Indians
3025 4-Hit Games	3806 Singles	6400-99 Detroit Tigers
3026 5-Hit Games	3807 Doubles	6500-99 Kansas City Royals
3027 Sacrifice Bunts	3808 Triples	6600-99 Los Angeles Angels of Anaheim
3028 Sacrifice Flies	3809 Infield Hits	6700-99 Minnesota Twins
3029 Productive Outs	3810 Slugging Pct.	6800-99 New York Yankees
3030 Games Played	3811 On-Base Average	6900-99 Oakland A's
3031 Games Started	3812 Total bases	7000-99 Seattle Mariners
3032 Complete Games 3033 Plate Appearances	3813 Walks 3814 Strikeouts	7100-99 Tampa Bay Devil Rays
3034 At-Bats	3815 Intentional Walks	7200-99 Texas Rangers
3035 Games as Pinch-Hitter	3816 Hit By Pitch	7300-99 Toronto Blue Jays 7400-99 Arizona Diamondbacks
3036 Games as Pinch-Runner	3817 Double-Play Ground Outs	7500-99 Atlanta Braves
3037 Games as Defensive Substitute	3818 Stolen Bases	7600-99 Chicago Cubs
	3819 Caught Stealing	7700-99 Cincinnati Reds
3060 Current Hitting Streaks		7800-99 Colorado Rockies
	High Batting Averages	7900-99 Florida Marlins
PITCHING LEADERS	3820 Over the Last 10 Days	8000-99 Houston Astros
3300 Wins	3821 During the Current Month	8100-99 Los Angeles Dodgers
3301 Losses 3302 Winning Pct.	3822 Vs. Left-Handed Pitchers 3823 Vs. Right-Handed Pitchers	8200-99 Milwaukee Brewers
3303 Earned Run Avg.	3824 Home Games	8300-99 New York Mets
3304 Complete Games	3825 Road Games	8400-99 Philadelphia Phillies 8500-99 Pittsburgh Pirates
3305 Shutouts	3826 Pinch-Hitting	8600-99 St. Louis Cardinals
3306 Saves	3827 With Runners in Scoring Pos.	8700-99 San Diego Padres
3307 Blown Saves	3828 With 2 Outs & Runners On Base	8800-99 San Francisco Giants
3308 Games Started	3829 On-Base Avg. Leading Off Inn.	8900-99 Washington Nationals
3309 Innings Pitched	00405.11. 8.1	
3310 Hits 3311 Home Runs	3840 Fielding Pct.	nn00 Tonight's Matchup
3311 Home Runs 3312 Extra-Base Hits	3841 Errors	nn01 Team Profile-Season Rankings
3313 Doubles	3842 Double Plays	nn02 Team Profile-Current Month
3314 Triples	3860 Earned Run Average	nn03 Team Profile-Last 10 Days nn04 Home Games vs. Road Games
3315 Walks	3861 Complete Games	nn05 Season vs. Current Month
3316 Strikeouts	3862 Shutouts	nn06 Season vs. Last 10 Days
3317 Ground Outs	3863 Saves	nn07 Recent Streak/Slump
3318 Fly Outs	3864 Fewest Blown Saves	nn08 Who's Hot?
3319 Double-Play Ground Outs	3865 Fewest Hits Allowed	nn09 Who's Not?
3320 Stolen Bases	3866 Fewest Home Runs Allowed	
3321 Caught Stealing	3867 Fewest Extra-Base Hits Allowed 3868 Fewest Doubles Allowed	All-Time Franchise Leaders
3322 Pickoffs 3323 Balks	3869 Fewest Triples Allowed	Batting Fielding
3324 Wild Pitches	3870 Fewest Walks Allowed	Nn10 Games nn30 Games
3325 Hit By Pitch	3871 Strikeouts	Nn11 Batting Avg. nn31 Starts Nn12 Home Runs nn32 Wins
3326 Intentional Walks	3872 Double-Play Ground Outs	Nn13 RBIs nn33 Losses
	3873 Stolen Bases Allowed	Nn14 Runs Scored nn34 Wining Pct.
3330 Hits per 9 Innings	3874 Opp. Runners Caught Stealing	Nn15 Hits nn35 ERA
3331 Walks per 9 Innings	3875 Pickoffs	Nn16 Extra-Base Hits nn36 Complete Gr
3332 Strikeouts per 9 Innings	3876 Balks	Nn17 Singles nn37 Shutouts
3334 Base Runners per 9 Innings	3877 Wild Pitches	Nn18 Doubles nn38 Saves
3336 Opp. Batting Average	3878 Hit By Pitch Highs	Nn19 Triples nn39 Strikeouts
3340 Best Batting Support	3879 Intentional Walks	Nn20 Walks
3340 Best Batting Support	FIELDING LEADERS	Nn21 Strikeouts
3360 Current Winning Streaks	3610-19 Pitchers	Nn22 Stolen Bases
	3620-29 Catchers	All-Time Leaders: HR Wins Losses
3361 Season Winning Streaks	, 5525 £7 CGICIOI3	LAN-TITLE LECTORIS. HK MIDS LOSSES
3361 Season Winning Streaks	3630-39 First Basemen	
3361 Season Winning Streaks	3630-39 First Basemen 3640-49 Second Basemen	At Home Ballpark nn50 nn51 nn52 vs. Franchise nn60 nn61 nn62

BATTER LOWER-THIRDS nn34 Distribution of Outs nn35 Distribution of Outs (career) ('nn' is uniform number) nn36 First Batter Faced (BA/HR/RB/BB) indicates stats that update live nn39 Inherited Runners nn00 *BA/HR/RBI: Overall nn40 Pitches Thrown per Start nn41 First-Pitch Strikes nn02 *BA/HR/RBI: Current Month nn03 BA/HR/RBI: Streak/Slump nn42 *After an 0-2 Count nn43 *After a 2-0 Count nn04 BA/HR/RBI: Current Series nn05 *Season Pinch-Hitting nn50 Opposing Pitchers Batting (career) nn06 *Career Pinch-Hitting nn51 (reserved for pitchers' fielding) nn07 *Season vs. Today's Opponent nn52 Last Hit by an Opposing Pitcher nn53 Last HR by an Opposing Pitcher nn54 Last RBI by an Opposing Pitcher nn08 *Career vs. Today's Opponent nn09 *Career vs. Today's Ballpark nn55 Last Walk by an Opposing Pitcher nn56 Opposing Pitchers Batting (sea) nn50-59 Fielding at Each Position (51-Pitcher, 52-Catcher, etc.) nn80 Career Starting (G/W/L/S/ERA) nn60 First-Pitch Swings nn81 Career Starting (IP/H/W/SO) nn61 *With 2 Strikes nn82 Career Relieving (G/W/L/S/ERA) nn62 *After an 0-2 Count nn83 Career Relieving (IP/H/W/SO) nn63 *After a 2-0 Count nn98 Season at Park (G/W/L/S/ERA) nn64 Swinging at 3-0 Pitches nn99 Season at Park (IP/H/W/SO) nn70 *Career Batting Totals nn71 *Stolen Bases (season) MANAGER LOWER-THIRDS nn72 *Stolen Bases (career) 9800 Career W-L Record nn73 *Career with Bases Loaded 9801 Record With Current Team nn74 RBI Pct.: 3B/Less Than 2 Outs 9802 Vs. Today's Opposing Team nn75 Current/One Year Ago 9803 Vs. Today's Opposing Mgr. 9804 Career in One-Run Games nn76 *Last Month/This Month nn77 *At Home/On the Road 9805 Career in Extra-Inning Games nn78 *Vs. Left-/Right-Handers nn79 *Runners On/Bases Empty TEAM'S LOWER-THIRDS BA/HR/RBI nn80 Current Streak (if 5+ games) BA/Ranks nn81 *Vs. Left-Handed Pitchers Batting 1st 9841 nn82 *Vs. Right-Handed Pitchers 9842 Batting 2nd 9812 nn83 *In Home Games Batting 3rd 9813 9843 nn84 *In Road Games Batting 4th 9814 9844 Batting 5th nn85 *Runners in Scoring Position 9815 9845 nn86 *2 Outs/Runners in Scoring Pos. Battina 6th 9816 9846 nn87 Late-Inning Pressure Situations Batting 7th 9817 9847 nn88 *In the 7th Inning Or Later 9848 Batting 8th 9818 nn89 Last 3-HR Game Batting 9th 9819 9849 nn90 Last 2-HR Game Designated Hitters 9820 9850 nn91 Next Stolen base **Pitchers** 9821 9851 nn92 Next Double Catchers 9822 9852 9853 nn93 Next Triple 1st Basemen 9823 nn94 Next Home Run 2nd Basemen 9824 9854 nn95 Sacrifice Bunts This Season 3rd Basemen 9855 9825 nn96 Next 2-Hit Game Shortstops 9826 9856 nn97 Next 3-Hit Game Left Fielders 9827 9857 9858 nn98 Next 4-Hit Game Center Fielders 9828 Right Fielders nn99 Next 5-Hit Game 9829 9859 Vs. Left-Handers 9830 9860 Vs. Right-Handers nnpp *Batter-vs.-Pitcher Matchups 9861 ('pp' = pitcher's uniform number) Home Games 9832 9862 **Road Games** 9833 9863 PITCHER LOWER-THIRDS Scoring Position 9834 9864 2 Out/Scoring Pos. 9835 9865 ('nn' is uniform number) With 2 Strikes 9836 9866 nn00 *Season (G/W/L/S/ERA) Pinch-Hitters 9827 9867 MLB nn01 *Season (IP/H/W/SO) League nn02 *Career (G/W/L/S/ERA) Rank Rank nn03 *Career (IF/H/W/SO) Starting Pitchers 9838 9868 nn04 *Career v Opp. (G/W/L/S/ERA) 9839 9869 Relief Pitchers nn05 *Career v Opp. (IP/H/W/SO) nn06 *Career at Park (G/W/L/S/ERA) 9870/9871 Leading/Trailing After 6 Inn. nn07 *Career at Park (IP/H/W/SO) 9872/9873 Leading/Trailing After 7 Inn. nn08 *Season vs Opp. (G/W/L/S/ERA) 9874/9875 Leading/Trailing After 8 Inn. nn09 *Season vs Opp. (IP/H/W/SO) 9876 One-Run Games nn10-11 *Season Starting Pitcher 9877 Extra-Inning Games nn12-13 *Season Relief Pitcher nn14 Career Vs. Opponent (SPs) THE LAST TIME nn15 Career Vs. Opponent (SPs) 9880 Scored 10 or More Runs nn16 Career at Ballpark (RPs) 9881 Scored 15 or More Runs nn17 Career at Ballpark (RPs) 9882 Scored 20 or More Runs nn19 Last Outing 9883 Allowed 10 or More Runs nn20 *Base Runners Per 9 Innings 9884 Allowed 15 or More Runs nn21 *Leadoff Batters Reaching Base 9885 Allowed 20 or More Runs nn22 *Double Plays/Opportunities 9886 20 or More Hits nn23 *w/ Runners in Scoring Position 9887 Played 15 or More Innings nn24 *Current/One Year Ago 9888 Played 20 or More Innings nn25 *Last Month/This Month nn26 *Career: 1st Half/2nd Half 9890 2-Home Run Game 9891 3-Home Run Game nn27 *At Home/On the Road 9892 Grand Slam Home Run 9893 Pinch-Hit Home Run nn28 *Vs. Left-/Right-Handers nn29 *Runners On/Bases Empty 9894 Home Run By a Pitcher nn30 First-Inning Runs Allowed 9895 5-Hit Game nn31 ERA By Inning (1-3/4-6 / 7-9) 9896 Hitting For the Cycle nn32 ERA By Inning (career) 9897 Complete-Game No-Hitter

9898 Complete-Game One-Hitter

nn33 *Opposing Base Stealers

C Elias Ingame Cheat Sheet

Batter Lower-Thirds (nn is uniform number)	Template	Stats Format
nn00 BA/HR/RBI: Overall	5	BattersLowerThirds
nn02 BA/HR/RBI: Current Month	1	BattersLowerThirds
nn03 BA/HR/RBI: Streak/Slump	1	BattersLowerThirds
nn04 BA/HR/RBI: Current Series	1	BattersLowerThirds
nn05 Season Pinch-Hitting	3	BattersLowerThirds
nn06 Career Pinch-Hitting	3	BattersLowerThirds
nn07 Season vs. Today's Opponent	1	BattersLowerThirds
nn08 Career vs. Today's Opponent	1	BattersLowerThirds
nn09 Career at Today's Ballpark	2	BattersLowerThirds
nn50-59 Fielding at Each Position	2	balleistoweilillias
(51Bpitcher, 52Bcatcher, etc.)	1	BattersLowerThirds
nn60 First-Pitch Swings	1	${\tt BattersLowerThirds}$
nn61 With 2 Strikes	1	${\tt BattersLowerThirds}$
nn62 After an 0-2 Count	2	${\tt BattersLowerThirds}$
nn63 After an 2-0 Count	3	${\tt BattersLowerThirds}$
nn64 Swinging at 3-0 Pitches	3	${\tt BattersLowerThirds}$
nn70 Career Batting Totals	1	BattersLowerThirds
nn71 Stolen Bases (season)	1	BattersLowerThirds
nn72 Stolen Bases (career)	1	BattersLowerThirds
nn73 Career with Bases Loaded	3	BattersLowerThirds
nn74 RBI Pct.: 3B/Less Than 2 Outs	3	BattersLowerThirds
nn75 Current/One Year Ago	4	BattersLowerThirds
nn76 Last Month/This Month	4	BattersLowerThirds
nn77 At Home/On the Road	4	BattersLowerThirds
nn78 Vs. Left-/Right-Handers	4	BattersLowerThirds
nn79 Runners On/Bases Empty	4	BattersLowerThirds
nn80 Current Streak (if 5+ games)	3	BattersLowerThirds
nn81 Vs. Left-Handed Pitchers	1	BattersLowerThirds
nn82 Vs. Right-Handed Pitchers	1	BattersLowerThirds
nn83 In Home Games	1	BattersLowerThirds
nn84 In Road Games	1	BattersLowerThirds
nn85 Runners in Scoring Position	1	BattersLowerThirds
nn86 2 Outs/Runners in Scoring Pos.	1	BattersLowerThirds
nn87 Late-Inning Pressure Situations	1	BattersLowerThirds
nn88 In the 7th Inning Or Later	1	BattersLowerThirds
nn89 Last 3-HR Game	3	BattersLowerThirds
nn90 Last 2-HR Game	3	BattersLowerThirds
nn91 Next Stolen Base	3	BattersLowerThirds
nn92 Next Double	3	BattersLowerThirds
nn93 Next Triple	3	BattersLowerThirds
nn94 Next Home Run	3	BattersLowerThirds
nn95 Sacrifice Bunts This Season	3	BattersLowerThirds
nn96 Next 2-Hit Game	3	BattersLowerThirds
nn97 Next 3-Hit Game	3	BattersLowerThirds
nn98 Next 4-Hit Game	3	BattersLowerThirds
Nn99 Next 5-Hit Game	3	BattersLowerThirds

Batter Vs. Pitcher	Template	Stats Format
nnpp Batter-vsPitcher Matchups ('pp' = pitcher's uniform number) To prevent Batter-vsPitcher graphics from overwriting more useful lower-thirds: For pitchers with uniform numbers of 50 or higher, graphics won't be recorded for insignificant BVP matchups. Statistics for these matchups will still be included in printed and emailed reports, where they will be highlighted with asterisks.	3	BattervsPitcher
Pitcher Lower-Thirds ('nn' is uniform number)		
nn00 *Season (G/W/L/S/ERA)	2	PitcherLowerThirds
nn01 *Season (IP/H/W/SO)	2	PitcherLowerThirds
nn02 *Career (G/W/L/S/ERA)	2	PitcherLowerThirds
nn03 *Career (IP/H/W/SO)	2	PitcherLowerThirds
nn04 *Career v Opp. (G/W/L/S/ERA)	2	PitcherLowerThirds
nn05 *Career v Opp. (IP/H/W/SO)	2	Pitcherl owerThirds
nn06 *Career at Park (G/W/L/S/ERA)	2	PitcherLowerThirds
nn07 *Career at Park (IP/H/W/SO)	2	PitcherLowerThirds
nn08 *Sea vs Opponent (G/W/L/S/ERA)	2	PitcherLowerThirds
nn09 *Sea vs Opponent (IP/H/W/SO)	2	PitcherLowerThirds
nn10-11 Starting Pitcher On-Air Change	6	PitcherLowerThirds
nn12-13 Relief Pitcher On-Air Change	6	PitcherLowerThirds
nn14 Career Vs. Opponent (SPs)	2	PitcherLowerThirds
nn15 Career Vs. Opponent (RPs)	2	PitcherLowerThirds
nn16 Career at Ballpark (SPs)	2	PitcherLowerThirds
nn17 Career at Ballpark (RPs)	2	PitcherLowerThirds
nn19 Last Outing	3	PitcherLowerThirds
nn20 Base Runners Per 9 Innings	1	PitcherLowerThirds
nn21 Leadoff batters Reaching Base	3	PitcherLowerThirds
nn22 Double Plays/Opportunities	3	PitcherLowerThirds
nn23 w/ Runners in Scoring Position	1	PitcherLowerThirds
nn24 Current/One Year Ago	4	PitcherLowerThirds
nn25 Last Month/This Month	4	PitcherLowerThirds
nn26 Career: 1st Half/2nd Half	4	PitcherLowerThirds
nn27 At Home/On the Road	4	PitcherLowerThirds
nn28 Vs. Left-/Right-Handers	4	PitcherLowerThirds
nn29 Runners On/Bases Empty	4	PitcherLowerThirds
nn30 First-Inning Runs Allowed	3	PitcherLowerThirds
nn31 ERA By Inning (1B3/4B6/7B9)	1	PitcherLowerThirds
nn32 ERA By Inning (career)	1	PitcherLowerThirds
nn33 Opposing Base Stealers	3	PitcherLowerThirds
nn34 Distribution of Outs	1	PitcherLowerThirds
nn35 Distribution of Outs (Career)	3	PitcherLowerThirds
nn36 First Batter Faced (BA/HR/RB/BB)	2	PitcherLowerThirds
nn39 Inherited Runners	3	PitcherLowerThirds
nn40 Pitches Thrown per Start	1	PitcherLowerThirds
nn41 First-Pitch Strikes	1	PitcherLowerThirds
nn42 After an OB2 Count	3	PitcherLowerThirds
THE PARTON OF THE COURT	5	. IICHOLLOWYGHIIIIQ3

Pitcher Lower-Thirds ('nn' is uniform number)	Template	Stats Format
Nn43 After a 2B0 Count	3	PitcherLowerThirds
Nn50 Opposing Pitchers = Batting (Career)	2	PitcherLowerThirds
Nn52 Last Hit by an Opposing Pitcher	3	PitcherLowerThirds
Nn53 Last HR by an Opposing Pitcher	3	PitcherLowerThirds
Nn54 Last RBI by an Opposing Pitcher	3	PitcherLowerThirds
Nn55 Last Walk by an Opposing Pitcher	3	PitcherLowerThirds
Nn56 Opposing Pitchers = Batting (Season)	2	PitcherLowerThirds
Nn80 Career Starting (G/W/L/S/ERA)	2	PitcherLowerThirds
Nn81 Career Starting (IP/H/W/SO)	2	PitcherLowerThirds
Nn82 Career Relieving (G/W/L/S/ERA)	2	PitcherLowerThirds
Nn83 Career Relieving (IP/H/W/SO)	2	PitcherLowerThirds
Nn98 Sea at Park (G/W/L/S/ERA)	2	PitcherLowerThirds
Nn99 Sea at Park (IP/H/W/SO)	2	PitcherLowerThirds

Manager Lower-Thirds	Template	Stats Format
9800 Career W-L Record	3	ManagerLowerThirds
9801 Record With Current Team	3	ManagerLowerThirds
9802 Vs. Today's Opposing Team	3	ManagerLowerThirds
9803 Vs. Today's Opposing Manager	3	ManagerLowerThirds
9804 Career in One-Run Games	3	ManagerLowerThirds
9805 Career in Extra-Inning Games	3	ManagerLowerThirds

Team's Lower-Thirds

Category Name	BA/HR/RBI	BA/HR Ranks/ RBI Ranks	Template	Stats Format
Batting 1st	9811	9841	7	TeamLowerThirds
Batting 2nd	9812	9842	7	TeamLowerThirds
Batting 3rd	9813	9843	7	TeamLowerThirds
Batting 4th	9814	9844	7	TeamLowerThirds
Batting 5th	9815	9845	7	TeamLowerThirds
Batting 6th	9816	9846	7	TeamLowerThirds
Batting 7th	9817	9847	7	TeamLowerThirds
Batting 8th	9818	9848	7	TeamLowerThirds
Batting 9th	9819	9849	7	TeamLowerThirds
Designated Hitters	9820	9850	7	TeamLowerThirds
Pitchers	9821	9851	7	TeamLowerThirds
Catchers	9822	9852	7	TeamLowerThirds
1st Basemen	9823	9853	7	TeamLowerThirds
2nd Basemen	9824	9854	7	TeamLowerThirds
3rd Basemen	9825	9855	7	TeamLowerThirds
Shortstops	9826	9856	7	TeamLowerThirds
Left Fielders	9827	9857	7	TeamLowerThirds
Center Fielders	9828	9858	7	TeamLowerThirds
Right Fielders	9829	9859	7	TeamLowerThirds
Vs. Left-Handers	9830	9860	7	TeamLowerThirds
Vs. Right-Handers	9831	9861	7	TeamLowerThirds
Home Games	9832	9862	7	TeamLowerThirds
Road Games	9833	9863	7	TeamLowerThirds
Scoring Positions	9834	9864	7	TeamLowerThirds
2Out/Scoring Pos.	9835	9865	7	TeamLowerThirds
With 2 Strikes	9836	9866	7	TeamLowerThirds

Pinch-Hitters	9837	9867	7	TeamLowerThirds
Starting Pitchers	9838	9868	7	TeamLowerThirds
Relief Pitchers	9839	9869	7	TeamLowerThirds

The Last Time...

Code	Template	Stats Format
9870 Leading After 6 Inn.	8	${\it TeamLowerThirds}$
9871 Trailing After 6 Inn.	8	${\it TeamLowerThirds}$
9872 Leading After 7 Inn.	8	TeamLowerThirds
9873 Trailing After 7 Inn.	8	${\it TeamLowerThirds}$
9874 Leading After 8 Inn.	8	TeamLowerThirds
9875 Trailing Ater 8 Inn.	8	${\it TeamLowerThirds}$
9876 One-Run Games	8	TeamLowerThirds
9877 Extra-Inning Games	8	TeamLowerThirds
9880 Scored 10 or More Runs	8	TeamLowerThirds
9881 Scored 15 or More Runs	8	TeamLowerThirds
9882 Scored 20 or More Runs	8	TeamLowerThirds
9883 Allowed 10 or More Runs	8	TeamLowerThirds
9884 Allowed 15 or More Runs	8	TeamLowerThirds
9885 Allowed 20 or More Runs	8	${\it TeamLowerThirds}$
9886 20 or More Hits	8	TeamLowerThirds
9887 Played 15 or More Innings	8	TeamLowerThirds
9888 Played 20 or More Innings	8	${\it TeamLowerThirds}$
9890 2-Home Run Game	8	TeamLowerThirds
9891 3-Home Run Game	8	${\it TeamLowerThirds}$
9892 Grand Slam Home Run	8	TeamLowerThirds
9893 Pinch-Hit Home Run	8	TeamLowerThirds
9894 HomeRun By a Pitcher	8	TeamLowerThirds
9895 5-Hit Game	8	TeamLowerThirds
9896 Hitting For the Cycle	8	TeamLowerThirds
9897 Complete-Game No Hitter	8	TeamLowerThirds
9898 Complete-Game One Hitter	8	${\it TeamLowerThirds}$

D GameDay Baseball ITFs

The following Input Template Files (ITFs) are needed to output the data from GameDay Baseball to a display controller. ITFs may be downloaded here: http://dakfiles.daktronics.com/downloads/Data/ITF/

- Hot/Not Request "GameDayHotNot.itf"
- Leaders Request "GameDayLeaders.itf"
- Miscellaneous Birthdays and Firsts (First Game, HR, etc) "GameDayMisc.itf"
- Schedule Request "GameDaySchedule.itf"
- Standings Request "GameDayStandings.itf"
- Team Matchup Request "GameDayTeamMatchup.itf"